Faculty of Health Sciences

Hormonal contraceptive use among Norwegian women before first childbirth

A cohort study

Helene Marie Agejeva Jensen

Supervisor: Finn Egil Skjeldestad, MD, PhD, ISM, UiT – The Arctic University of Norway

Master's thesis in Medicine (MED-3950) June 2021



Preface

When introduced to the field of gynaecology and obstetrics at my fourth year of medical school,

it immediately captured my interest. The variety of the discipline in itself, as well as the focus

on women's health issues is of great importance to me. Searching for a project in this field for

my master thesis was thus a natural choice. The purpose of this thesis is to provide data to the

research of contraceptive use among women in the Nordic countries.

I wish to thank my fellow student and friend Martha Emilie Johannessen for interesting and

rich discussions about the topic. I also wish to express my sincere gratitude and appreciation to

my supervisor, Finn Egil Skjeldestad, who introduced me to this project and conducted the

work with applications and collecting and sorting data. Thank you for your valuable time and

dedication, and for excellent guidance throughout this process.

Tromsø, May 2021

Helene M.A. Ferson

Helene Marie Agejeva Jensen

I

Table of Contents

Preface	I
Abstract	III
Introduction	III
Material and methods	III
Results	III
Conclusion	III
1 Introduction	1
2 Material and Methods	2
3 Results	3
3.1 Total contraceptive use	3
3.1.1 First method use	
3.2 Deliveries	5
4 Discussion	5
4.1 Possible factors influencing choice of contraception	7
4.2 Strengths and limitations	8
5 Conclusion	8
6 References	9
Figures and Tables	12
Appendix	18
Appendix 1 – Artikkelevalueringer	19
Appendix 2 – Spesifisering arbeidsoppgaver	25

Abstract

Introduction

Despite no major change in sexual debut, the total fertility rate in Norway has been declining over recent years. With perfect use, most modern contraceptive methods are effective to prevent conceptions. Hormonal contraceptive use is high among Norwegian women, suggesting high awareness of contraceptive behaviour and planned parenthood. This study aims to examine the contraceptive use among nulliparous women before first birth within the age of 30 years.

Material and methods

Data sources for this cohort study were the Norwegian Prescription database (NorPD), the Medical Birth Registry of Norway (MBRN), and Statistics Norway. The cohort comprised 58 549 women born in Norway in 1989 and 1990. We examined their use of hormonal contraception through dispensed prescriptions from age 14/15 in 2004 to age 29/30 in 2019, as well as first birth during 2004 to 2018. The statistical analysis was done in SPSS with Chi Square and T-test at significance level p<0.05.

Results

Of the total population 8.4% were not registered with neither contraceptive use nor delivery, while 2.5% were registered firstly in the birth register with no collected hormonal prescriptions prior to delivery. The remaining 89% collected a prescription of a hormonal contraceptive method before delivery within the age of 30. The combined oral contraceptive (COC) was most commonly chosen as 1st (88.3%) method, followed by the progestogen-only pill (POP) (7.4%). The other hormonal methods were less frequently used as first choice and represented combined 4.3% of 1st contraceptive use. The COC, POP, patch, and Depo-Provera were methods more commonly chosen as 1st method before the age of 20, whereas the vaginal ring (VR), implant, and levonorgestrel-releasing intrauterine device (LNG-IUD) mainly were the 1st option among women initiating use after 20 years of age. The mean duration of use ranged from 28.2 for the patch to 73.3 months for COCs.

Conclusion

The study results suggest a high coverage of hormonal contraception among Norwegian women before first delivery within the age of 30. Oral contraceptives are most commonly used, and most women have collected their first prescription before the age of 19.

Abbreviations:

COC, combined oral contraception

POP, progestogen-only pill

VR, vaginal ring

LNG-IUD, levonorgestrel-releasing intrauterine device

LARC, long-acting reversible contraception

SARC, short-acting reversible contraception

1 Introduction

In her 2019 New Year's Eve speech, the Norwegian prime minister expressed her concern about the country's low birth rate (1). The speech referred to numbers from Statistics Norway, which revealed a record low fertility rate in 2017 and similar patterns the following two years (2).

Statistics Norway's surveillance data of births shows a steady decline in number of children born per woman per year (3). The register also depicts a significant increase in maternal and paternal median age at first birth (4). Despite the reduction in fertility rate and the increasing age of first-time parents, there seems to be no major change in age of sexual debut (5-7), suggesting an intentional postponement of parenthood over the last decades.

There are different motivations for postponing childbearing. From a medical perspective, adolescent pregnancy and childbirth is associated with increasing risk of preterm and instrumental assisted deliveries, low birth weight and neonatal and infant mortality (8, 9), including maternal complications such as anaemia (8, 9), and mental health problems (8). From a social perspective, the postponement of parenthood makes time for education and establishing a stable environment for the child to be born into. Higher socioeconomic status is associated with better perinatal and neonatal outcomes (10), but amongst young parents, incomplete education is increased (8).

On the other hand, advanced maternal age is associated with an increased risk of stillbirth, preterm delivery and macrosomia (11), as well as chromosomal abnormalities, miscarriage (12) and decreasing fertility (13). For some, postponing pregnancy leads to involuntary childlessness and add to a decreasing fertility rate in the society.

Although lower than in the other Scandinavian countries (14), the use of modern contraceptive methods is high in Norway (15, 16). This suggests a great awareness among Norwegian women on contraceptive behaviour, which reflect decisions when and if they want own children. With perfect use, most modern contraceptive methods are very effective to prevent conceptions (17, 18).

Scandinavian women start using contraception at an early age compared to other European countries (19). Often starting with condom use, many switch over to more effective hormonal contraception with increasing experience (5), supporting the suggestion that Norwegian women are very aware of their contraceptive behaviour and possibly implying that the contraceptive

efficacy is the most important factor in choice of method over the protection of sexual transmittable diseases (STDs) (5), possibly also reflected in the country's high use of emergency contraceptive pills (14).

The documentation on contraceptive use among nulliparous women is sparse. The aim of this study is to investigate the use of hormonal contraception among women before first childbirth.

2 Material and Methods

In this cohort study, we used data from the Norwegian Prescription database (NorPD), the Medical Birth Registry of Norway (MBRN), and Statistics Norway. The NorPD, established January 1st 2004, stores information about users and prescribers. Drugs delivered from pharmacies to users is registered, and a pseudonym is created from the personal identification number (PIN) for each patient which can be used to follow patient prescriptions without revealing personal data.

From the NorPD this study utilised the following variables: Pseudonym, year of birth, date of prescription, and remedy information as basis for hormonal contraceptive use (Anatomical Therapeutic Chemical (ATC number), package size, and number of packages). Included are combined oral contraceptives (COCs), progestogen-only pills (POPs), vaginal ring (VR), patch, implant, injection (Depo-Provera), and levonorgestrel-releasing intrauterine device (LNG-IUD). Use of less reliable contraceptive methods such as fertility awareness methods, condoms, and diaphragms are not included, neither is the use of copper intrauterine devices or the emergency pill.

Duration of use was estimated in months, from date of first prescription until the date of expiration of the last continuous prescription, or date of collection of prescription for another hormonal contraceptive. Pauses are included in the duration of use. "Switchers" are women who start using a new method of hormonal contraception within 28 days from expiration of last collected hormonal contraceptive or within 180 days if the prescription was implant or LNG-IUD.

From the MBRN this study utilises information on year and month of first delivery and country of birth from Statistics Norway.

The NorPD administrated the data merge between the different national health registries by creating a pseudonymous number from the personal 11-digit personal identification number. The data were stored and analysed at the TSD (Tjeneste for Sensitive Data) facilities, owned by the University of Oslo, operated and developed by the TSD service group.

The study population comprised women born in 1989 and 1990. Through data from NorPD we examined their use of hormonal contraception through dispensed prescriptions from age 14/15 in 2004 to age 29/30 years in 2019, and data on first birth during 2004 to 2018 from the MBRN.

The statistical analysis was done in SPSS with Chi Square and T-test at significance level p<0.05.

3 Results

The total population of women born in Norway in 1989 and 1990 was 58 549. Among these, 4936 (8.4%) were not registered with neither contraceptive use nor delivery, while 1452 (2.5%) were registered firstly in the birth register with no dispensed hormonal prescriptions prior to delivery. The remaining women (52 161 (89.1%)) had filled at least one prescription of hormonal contraceptive methods (Table 1).

The combined oral contraceptive (COC) was most commonly chosen as 1st (88.3%) method, followed by the progestogen-only pill (POP) (7.4%) (Table 1). The other hormonal methods were less frequently used as first choice (Table 1).

3.1 Total contraceptive use

By the age of 15 years 9% of the birth cohorts had claimed at least one prescription of hormonal contraception. This increased to more than 50% at age 17, and 80% at age 20 (Figure 1a). The COC, POP, patch, and Depo-Provera were methods more commonly chosen as 1st method before the age of 20, whereas the vaginal ring (VR), implant, and LNG-IUD mainly were chosen as the 1st option among women initiating use after 20 years of age. Mean number of prescriptions collected ranged from 18.9 for the vaginal ring to 27.4 for the COCs, and 7.5 and 3.2 for implants and LNG-IUDs respectively (Table 2).

3.1.1 First method use

About 90% of the prescriptions taken out at the age of 15 was of the COCs, representing 8% of the cohort. This increased rapidly, and by the age of 17 years 50% of the cohort had claimed a prescription for a COC. This increased further to 72% at the age of 20, and to 79% at the age of 30, representing about 89% of the cohort (Figure 1a). Women with COC as their 1st prescription were registered with the longest time to method shift or discontinuation (73 months) (Table 2).

Similar to the COC use, the greatest uptake of POP as first method was seen in the younger age groups. Increasing from 2.6% at the age of 17, 5% and 7% of the cohort used POP as their 1st method by age 20 and 30 years, respectively (Figure 1a). This group was registered with 38.7 months before method shift or discontinuation (Table 2).

The other methods of hormonal contraception represented combined 4.3% of the total first prescriptions (Table 1/Figure 2). The mean duration of 1st use for these methods varied from 28.2 months for the patch to 47.6 months for the LNG-IUD (Table 2).

The LNG-IUD as 1st choice was registered with the highest mean age of 24.7 years (Table 2) and its use increased with increasing age. It had the lowest registered use (0.25%) among all other methods (Figure 2). Prescriptions for the implant steadily increased by age (Figure 2).

3.1.2 Switchers

Almost half of the women with COC as their first contraceptive prescriptions had no method shift over the study period, and 1.1% had only one prescription. Among those who switched from the COC, most (26%) changed to the POP. The 2nd most used method after COC use was the vaginal ring (7.8%), and the fewest (3.3%) changed to an LNG-IUD (Table 2).

32.1% of POP users had no method shift, and 3.8% had only one prescription. Almost half (48.2%) of POP users switched to a COC. The 2nd most popular method shift after POP use was to the implant (4.9%), whereas the LNG-IUD was the next to last choice (2.6%), followed by the patch (1.8%).

Users of the vaginal ring had a similar pattern as POP users, with 3.8% users with only one prescription and 31.9% with no method shift. 4% of patch users had only one prescription, 6.2% changed to a vaginal ring and 5.4% to the Depo-Provera, while changing to a long-acting

reversible contraception (LARC) was very uncommon. Among users of the Depo-Provera, the patch and implant were fairly equal as 3rd choice after the COC and POP (Table 2).

20.2% of implant users had only one prescription, and although POP was the 2nd most common switch it included only 7.1%, compared to 36.6% switching to COC. Few implant users (1.3%) changed to an LNG-IUD. Over half (62%) of the LNG-IUD users had only one prescription, and the difference between switchers choosing COC over POP was modest in this group. It was generally not a very popular 2nd choice of method, ranging from 1.3-3.4% of switchers in all groups (Table 2).

All groups had less than two mean method shifts, and a mean percentage of no method shift ranging from 15.5% to 48.7%. The highest mean method shifts were seen among Depo-Provera users of 1.92 method shifts. In most groups the number of method shifts correlated with the percentage of the cohort with no method shifts, except for users of the implant and LNG-IUD. These groups were registered with the least number of method shifts, but with a low proportion who had no method shifts at all (Table 2).

3.2 Deliveries

Overall, 2.5% of the cohort had a delivery prior to any prescriptions of hormonal contraception, while the remaining women had collected at least one prescription (Table 1). At age 18 1% of the cohort had delivered their first child, increasing to 10% at age 22, 30% at age 25, and 41% at age 29 (Figure 3).

4 Discussion

This study investigated the use of hormonal contraception among nulliparous women before first childbirth within 30 years of age. Only 2.5% of the cohort had a delivery prior to any prescriptions of hormonal contraception, while 89% of the cohort claimed at least one prescription, most before the age of 19 years. COC was the most popular choice as 1st and 2nd method, followed by POP. LNG-IUDs and implants were mainly prescribed to women over the age of 20 and increased in use with increasing age.

In line with our findings, studies of contraceptive use in the Nordic countries and the UK have concluded with COCs being the most popular hormonal contraceptive method, as well as being

the method the vast majority begins with as their first hormonal contraception (14, 20-22). In general, with increasing age the use of COCs and all types of short-acting reversible methods of contraception (SARCs) decrease while long-acting reversible methods of contraception (LARCs) increase in popularity (14, 22). According to the results of this study, this trend is also relevant for first prescriptions.

Mean number of prescriptions collected in each group, except for implants and LNG-IUDs, ranged from 18.9 for the vaginal ring to 27.4 for COCs. As all of these methods contain three months' worth of use per prescription, it equals almost 5 to 7 years of use. As expected, due to their long-lasting effect of 3 and 3 to 5 years, the mean number of prescriptions collected of the implant and LNG-IUDs were lower, 7.5 and 3.2 respectively. A low percentage of people collecting only one prescription was seen in all groups, except for LARCs, which is expected due to their long effective duration. This combined implies a continuous use of all contraceptive methods, and a high level of contraceptive coverage in the Norwegian female population, demonstrating that Norwegian women are very aware of their contraceptive behaviour.

All groups had less than two mean method shifts, suggesting the average woman is using two to three different contraceptive methods between the age of 15 and 30. Mean number of method shifts for COC users was 1.18 and nearly half had no method shift, implying the other half has about two method shifts after their initial COC use.

Most of women changing from COC chose a POP as a 2nd method, which is found to be the 2nd most popular choice of method also in other studies of contraceptive use in younger Norwegian women (14, 15, 23). One third of POP users had no method shift, and almost half changed to a COC. The 2nd most popular choice after POP use is the implant, which also is a progestogenonly method. It's common practice to use POP for a trial period of progestogen-only methods before transitioning to a long-acting contraception method containing only progestogen, such as implants or injections (24), which might explain why the general use of implants is most commonly seen among younger age groups (14, 25) in contrast to first prescriptions. It's therefore surprising to find that few chose either. Although the implant was the 2nd most common choice after POP use it only included 4.9%, and just 2.9% chose the Depo-Provera.

The other contraceptive methods were less common as 1st prescription and represented collectively 4.3% of the total first use of hormonal contraception. The highest number of method shifts were seen in the users of the Depo-Provera. This method was mainly used by the

younger women, with the lowest mean age registered of 17.4 years. With a young debut, there is more time to explore the preferred type of hormonal contraception, which may be a part of an explanation. The contraceptive vaginal ring is in other studies described as mostly used in a shorter perspective (26), but in our study it did not stand out from the other contraceptive methods concerning duration of use. However, a short duration of use was seen in users of the patch. One may speculate if such short use is caused by inconvenience, failure to adhere to the skin, skin irritation, or cosmetic reasons.

2.5% of the cohort gave birth prior to hormonal contraceptive use. In the remaining women, first deliveries were seen among 18-year-olds, and the percentage increased with increasing age to 41% at age 29. A study published in 2017 examined the relationship between birth rates and access to contraception and abortion between 1975-2013 and found that fertility rates in the Nordic countries remained high and stable compared to the declining trend in the rest of Europe (23). However, the fertility rate in Norway has declined further the recent years to new record lows, and in 2019 the total fertility rate in Norway was the same as in the rest of the EU at 1.53 live births per woman (2, 3, 27).

4.1 Possible factors influencing choice of contraception

During the study period, oral contraceptives were subsided by the state in Norway in the age group 16-19 years (14), and LNG-IUDs and implants were not subjects for reimbursement until 2015 (28). At this time the study cohort were 25 and 26 years old and most (87%) had already started using hormonal contraception. Oral contraceptives are also perceived as more familiar and acceptable (29) and are easy to discontinue in cases of side effects.

LARCs are not user-dependent, and therefore impose a reduced risk of contraceptive failures (17). Yet the LNG-IUD was registered with the lowest mean number of collected prescriptions. This method of contraception is expected to last 3 or 5 years on one prescription, depending on type. Combined with a high mean age of 24.7 of first prescriptions, it's not unexpected that 62% were registered with only one prescription. This also explains the few method shifts, as most would not have had the time to change contraception method before delivery or the end of the study period. Many factors may influence the late start-up of LNG-IUD, one example is financial issues. Unlike oral contraceptives, intrauterine devices and implants were not subsided in Norway at the time the study cohort was adolescents (14, 28). Knowledge and attitude in patients, their parents or health professional, and the invasive character of the procedure itself

(29), as well as sex education (14) may also affect the choice of LARCs as hormonal contraceptive method.

As for contraceptive use before first childbirth, oral contraceptives seem to be the most popular method among young and nulliparous women (14, 20, 21), and the switch to LARCs seems to depend more on parity than age (21).

4.2 Strengths and limitations

A strength of this study was the low percentage of only one prescription in all expected groups, demonstrating repeated prescriptions and thus suggesting real use. There are many studies exploring contraceptive use in the Nordic countries, but there are few longitudinal cohort studies. Another limitation is the change in subsidised contraception methods late in the study period, as the financial aspect to contraception choice is affected and in turn may affect LARC use over time.

5 Conclusion

Hormonal contraceptive use is high in nulliparous Norwegian women. Oral contraceptives are most commonly used in first prescriptions, the most popular choice being the COC. Other contraceptive methods represented less than 5% of first prescriptions. The majority of women had collected their first prescription of hormonal contraception before the age of 19, and the duration of use of first method ranged from 28.2 to 73.3 months.

6 References

- "Lag flere barn, ber statsministeren i sin nyttårstale": NRK; 2019.
 https://www.nrk.no/norge/statsministeren-bekymret-over-lave-fodselstall-1.14362212
 (08.04.2020)
- 2. Sønstebø, A. Rekordlav fruktbarhet for tredje år på rad. Fødte, Statistisk sentralbyrå; 2020. https://www.ssb.no/befolkning/artikler-og-publikasjoner/rekordlav-fruktbarhet-for-tredje-ar-pa-rad (08.04.2020)
- 3. Samlet fruktbarhetstall, kvinner (F) 1968-2019. Fødte. Statistikkbanken. Statistisk sentralbyrå. https://www.ssb.no/statbank/table/04232/ (07.04.2020)
- 4. Foreldrenes gjennomsnittlige fødealder ved første barns fødsel 1961-2019. Fødte. Stastikkbanken. Statstisk sentralbyrå. https://www.ssb.no/statbank/table/07872/ (07.04.2020)
- 5. Træen B, Stulhofer A, Landripet I. Young and sexual in Norway and Croatia: Revisiting the Scandinavian versus Mediterranean gendered pattern of sexual initiation. Int J Sex Health 2011; 23:196-209.
- Sundet JM, Magnus P, Kvalem IL, Samuelsen SO, Bakketeig LS. Secular trends and sociodemographic regularities of coital debut age in Norway. Arch Sex Behav 1992; 21:241-52.
- 7. Stignum H, Samuelsen SO, Træen B. Analysis of first coitus. Arch Sex Behav 2010; 39:907-14.
- 8. Paranjothy S, Broughton H, Adappa R, Fone D. Teenage pregnancy: Who suffers? Arch Dis Child 2009; 94:239-45.
- 9. Gibbs CM, Wendt A, Peters S, Hogue CJ. The impact of early age at first childbirth on maternal and infant health. Paediatr Perinat Epidemiol 2012; 26:259-84.
- Joseph KS, Liston RM, Dodds L, Dahlgreen L, Allen AC. Socioeconomic status and perinatal outcomes in a setting with universal access to essential health care services. CMAJ 2007; 177(6):583-90.

- 11. Kenny LC, Lavender T, McNamee R, O'Neill SM, Mills T, Kashan AS. Advanced maternal age and adverse pregnancy outcome: evidence from a large contemporary cohort. PLoS One 2013; 8(2):e56583.
- 12. Hassold T, Chiu D. Maternal age-specific rates of numerical chromosome abnormalities with special reference to trisomy. Hum Genet 1985:70; 11-7.
- 13. Nesheim BI. Klimakteriet. I: Maltau JM, Molne K, Nesheim BI, red. Obstetrikk og gynekologi; 3. utgave. Oslo: Gyldendal Norsk Forlag AS; 2015. s. 323-8.
- Lindh I, Skjeldestad FE, Gemzell-Danielsson K, Heikinheimo O, Hognert H, Milsom I, et al. Contraceptive use in the Nordic countries. Acta Obstet Gynecol Scand 2017; 96:19-28.
- 15. Skjeldestad FE. Prevensjonsbruken i Norge i 2005. Tidsskr Nor Lægeforen, 2007; 127:2803-5.
- 16. United Nations. World Contraceptive Pattern 2013.
 http://www.un.org/en/development/desa/population/publications/pdf/family/worldContraceptivePatternsWallChart2013.pdf (11.04.2020)
- 17. Trussell J. Contraceptive failure in the United States. Contraception 2011; 83:397-404
- 18. Moreau C, Trussel J, Rodriguez G, Bajos N, Bouyer J. Contraceptive failure rate in France. Results from a population based survey. Hum Reprod 2007; 22:2422–7.
- 19. Cibula D. Women's contraceptive practices and sexual behavior in Europe. Eur J Contracept Reprod Health Care 2008; 13(4):362-75.
- 20. Andersch B, Milsom I. Contraception and pregnancy among young women in an urban Swedish population. Contraception 1982; 26(3):211-9.
- 21. Lindh I, Ellström AA, Blohm F, Milsom I. A longitudinal study of contraception and pregnancies in the same women followed for a quarter of a century. Hum Reprod 2010; 25(6):1415-22.

- 22. Cea-Soriano L, García Rodríguez LA, Machlitt A, Wallander M-A. Use of prescription contraceptive methods in the UK general population: a primary care study. BJOG 2014;121:53–61.
- 23. Hognert H, Skjeldestad FE, Gemzell-Danielsson K, Heikinheimo O, Milsom I, Lidegaard Ø, et al. High birth rates despite easy access to contraception and abortion: a cross-sectional study. Acta Obstet Gynecol Scand 2017; 96:1414-22.
- 24. Gemzell-Danielsson K, Heikinheimo O, Hognert H, Lidegaard Ø, Lindh I, Milsom I, Skjeldestad FE. Contraception [Internett]. København: 2021; https://www.sundhed.dk/sundhedsfaglig/opslag-og-vaerktoejer/laereboeger/obstetrics-gynecology/gynecology/contraception/ (29.05.21)
- 25. Øvre-Eide V, Skjeldestad FE. Use pattern for contraceptive implants in Norway. Acta Obstet Gynecol Scand 2016; 95:1244-50.
- 26. Skipenes VP, Skjeldestad FE. Prevalence of Combined Contraceptive vaginal rings in Norway. Acta Obstet Gynecol Scand 2016; 95:1027-33.
- 28. Helsedirektoratet. Rundskriv Utvidet rekvireringsrett til helsesøstre og jordmødre for prevensjonsmidler Helsesøstre og jordmødres administrering av langtidsvirkende, reversibel prevensjon (LARC). Norway: Helsedirektoratet; 2015. Publication no.: IS-13/2015.
- 29. Glasier A, Scorer J, Bigrigg A. Attitudes of women in Scotland to contraception: a qualitative study to explore the acceptability of long-acting methods. J Fam Plann Reprod Health Care 2008; 34(4): 213-7.

Figures and Tables

\mathbf{N}		%
N		9/

None use, no delivery	4936	8,4
None use, delivery	1452	2,5
COC	46070	78,7
POP	3859	6,6
Vaginal ring	526	,9
Patch	578	1,0
Implant	238	,4
Depo-Provera	748	1,3
LNG-IUD	142	,2
In total	58549	100,0

Table 1: First event of use of hormonal contraception (2004 to 2019) and delivery (2004 to 2018) among the birth cohorts of 1989 and 1990, Norway.

	COC	POP	Vaginal	Patch	Implant	Depo-	LNG-
			ring			Provera	IUD
	N=46070	N=3859	N=526	N=578	N=238	N=748	N=142
Age (years)							
Mean	17.5	19.3	20.6	18.0	21.5	17.4	24.7
SE	0.011	0.055	0.136	0.117	0.28	1.01	0.316
Range	14-30	14-30	15-30	14-29	15-30	14-30	15-30
N prescriptions							
Mean	27.4	21.8	18.9	20.8	7.5	20.7	3.2
SE	0.075	0.247	0.645	0.668	0.624	0.560	0.562
Range	1-79	1-73	1-62	1-66	1-50	1-76	1-51
N method shifts							
Mean	1.18	1.36	1.31	1.87	1.01	1.92	0.35
SE	0.08	0.026	0.065	0.08	0.087	0.68	0.070
Range	0-20	0-14	0-9	0-12	0-7	0-14	0-6
Duration 1st method (months)							
Mean	73.3	38.7	36.6	28.2	37.1	36.0	47.6
SE	0.23	0.69	1.67	1.46	1.90	1.46	2.07
Range	1-193	1-175	1-162	1-174	1-147	1-191	1-124
Shift 1st to 2nd method	N=46070	N=3859	N=526	N=578	N=238	N=748	N=142

Page 13 of 26

	%	%	%	%	%	%	%
Only 1 prescr.	1.1	3.8	3.8	4.0	20.2	1.5	62.0
No method shift	48.7	32.1	31.9	20.8	26.1	20.3	15.5
Changed to							
COC	-	48.2	33.7	45.2	36.6	48.4	7.7
POP	26.3	-	18.3	13.8	7.1	11.1	7.0
Vaginal ring	7.8	3.7	-	6.2	1.7	3.3	3.5
Patch	4.6	1.8	3.2	-	4.2	6.1	0.7
Implant	3.8	4.9	3.6	2.2	-	6.8	1.4
Depo-Provera	4.4	2.9	2.1	5.4	2.9	-	2.1
LNG-IUD	3.3	2.6	3.4	2.4	1.3	2.4	-

Table 2: Age at 1st prescriptions, number of prescriptions, method shifts, duration of 1st method, and 1st method change by 1st prescriptions (mean, standard error, range, percent).

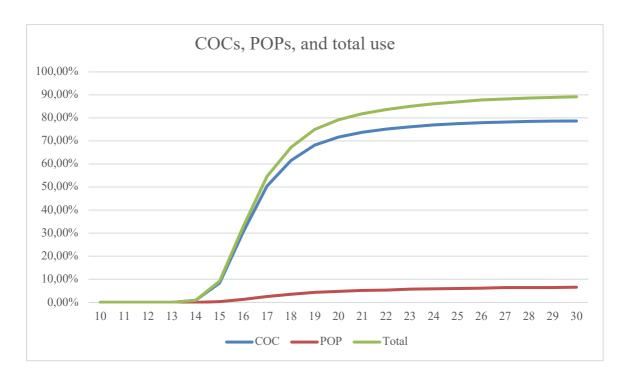


Figure 1: Cumulative proportions of women starting with COCs and POPs as 1st hormonal method, and in total, by age.

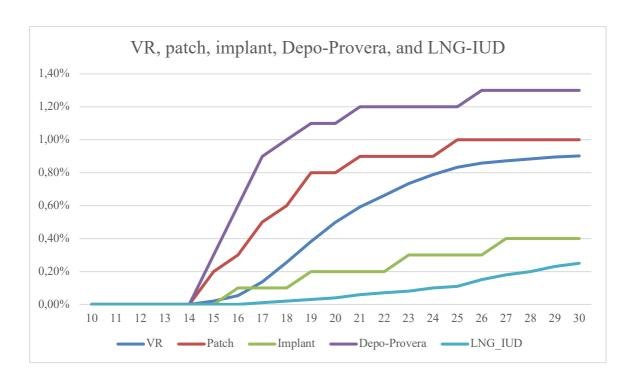


Figure 2: Cumulative proportions of women starting with VR, patch, implant, and LNG-IUD as 1 hormonal method by age.

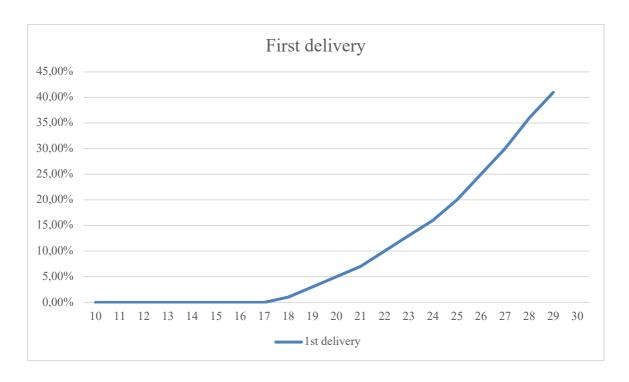


Figure 3: Cumulative proportions of women having had a 1st delivery by age.

Appendix

Appendix 1 – Artikkelevalueringer

Appendix 2 – Spesifisering av arbeidsoppgaver

Appendix 1 – Artikkelevaluering

See next page.

		O,Hognert H, Milsom I, et al. Contraceptive use in the	Nordic countries.	Design: Pasientserier
Acta Obstet Gynecol Scar	id 2017; 96:19–28.			Dokumentasjonsnivå IIb
				GRADE 2
Formål	Materiale og metode	Resultater	Disku	sjon/kommentarer
1) To describe and	National prescription data available on the	* Norway in middle considering fertility.	Sjekkliste:	
compare contraceptive	market from 2010-2013, collected from the		Er formålet klart	
availability and use in	Danish Prescription Registry, the Finnish			ert på et tilfeldig utvalg fra
the Nordic countries and compare usage by	Medicines Agency, the Icelandic Medicines Agency, the Norwegian Prescription		en egnet pasien	tgruppe? NEI. utvalget ikke var selektert
and compare usage by age in Scandinavia.	Database and the Swedish Board of Health	* Slight increase in hormonal contraceptive use in all	JA.	utvalget ikke var selektert
2) Assess prescribing	and Welfare.			riteriene for utvalget klart
patterns in relation to the	and Wondre.		definert? NEI. al	
recommendations from	Population: 5.8 million women of			n høy nok? Irrelevant.
the EMA.	reproductive age (Norway, Denmark,			ene i utvalget i samme
3) Compare	Sweden, Iceland and Finland). 1,173,586	hormonal contraceptive users was highest among		lom? JA/irrelevant.
infrastructure parameters	Norwegians.		Var oppfølgning	
which may influence	- 13.5% of age group 15-19 y.o.			l) for å synliggjøre
contraceptive use.	- 14.1% of age group 20-24 y.o.			Irrelevant, prevalensdata.
Konklusjon	- 13.9% of age group 25-29 y.o.			terier benyttet for å
«Contraceptive use was				e endepunktene? JA. ninger av pasientserier, er
highest in Denmark and	Exclusion criteria: Not specified.			elig beskrevet og
Sweden, levonorgestrel-	Inclusion criteria: Registered in national		prognostiske fa	
releasing intrauterine	prescription database, age 15-49 years,			mellom landene+alder).
system use was highest in Finland and all long-				en av data prospektiv? NE
in Finiand and all long- acting methods were	Main outcome: Contraceptive use in the		historisk prospe	
most common in	Nordic countries (among age groups and	countries.		
Sweden. The use of	according to EMA-recommendations). Main exposure: Different types of hormonal			
combined oral	contraception (COC, POP, injection, implant,		Hva diskuterer f	
contraception	LNG-IUS, Cu-IUD, ring, patch).			lational register data
recommended by the	Explanatory variables: Sex education/	- Increasing general use of contraception from age		eemed prescriptions of
European Medicines	education in contraceptive methods, who is			aception. Repeat
Agency was highest in	allowed to prescribe contraception, financial	- COC-use among ~80% of contraceptive users in		ggesting real use. No dest potential bias differin
Denmark.»	assistance with contraception cost,		between the cou	
Land	availability of clinical guidelines, (availability			cluding sterilization or less
Gothenburg, Sweden	of different methods).	- Increasing use of POP, ring, patch and LNG-IUS		ods (condom, natural).
År data innsamling		with increasing age (15-29 y.o.)		
2010-2013		- Injection use fairly the same in the age groups.	Viser forfatterne styrker/svekker	til annen litteratur som

		sson K, Heikinheimo O, Milsom I, Lidegaard Ø, et al. High birth r	ates despite easy	Design: Pasientserier	
access to contracepti	on and abortion: a cross-sectional s	study. Acta Obstet Gynecol Scand 2017; 96:1414-1422.		Dokumentasjonsnivå IIb	
				GRADE 2	
Formål	Materiale og metode	Resultater	Diskusjon/kommentarer		
To describe and	National data on births,	* Higher income rate in Norway.	Sjekkliste:		
compare	abortions, fertility rate (1975-	* Fertility rates stable, 1.8 in Norway (2013).	Er formålet klart form		
contraceptive use,	2013), redeemed prescriptions of	* Stable birth rate (ca. 60/1000 women 15-44 y.o.).		et tilfeldig utvalg fra en	
fertility, birth, and abortion rates in the	hormonal contraceptives (HCs) and sales figures of Cu-IUDs.	* Stable abortion rate (ca. 16/1000). * No clear correlation between contraceptive user rates and		' NEI, hele kv. befolkn. 15-49 get ikke var selektert? JA.	
Nordic countries.	and sales ligures of Cu-10Ds.	abortion rates.		get ikke var seiektert? JA. ne for utvalget klart definert	
Nortale countries.	Population: 5.1 (1975) to 5.8	* LNG-IUS use higher among older women, younger relied on	JA, alle kvinner i aktu		
	(2013) mill women aged 15-49 in	user-dependent methods.	Er svarprosenten høy		
	the Nordic countries (women age	* Total abortion rates lower in Nordic countries than overall		itvalget i samme stadium av	
	<15 included in 15-19 gr, age	rate in the developed world (24/1000 women and year in '08).			
Konklusjon	>49 included in 45-49 gr).	, , , , , , , , , , , , , , , , , , , ,	Var oppfølgningen tils	strekkelig (type/omfang/tid)	
Rates in the Nordic	٥,	CONTRACEPTION 2008-2013	for å synliggjøre ende	punktene? NEI.	
countries remain	Exclusion criteria: Not specified	* Overall use in NOR 33-34% (lower than DEN, SWE, FIN).	Ble objektive kriterier	benyttet for å	
high and stable	(anonymous data).	* Lowest use of IUDs in NOR → Cu-IUD 1%, LNG-IUS 8%.		punktene? JA for fødsel og	
despite high	Inclusion criteria: Registered in	15-19 y.o.: 37-36% in NOR (less than DEN, SWE).		nsjon, men ikke validert.	
contraceptive use	national prescription database.	* CHC most common (ALL).		av pasientserier, er seriene	
and liberal access		* Decrease in birth+abortion rate from '08-'13 (ALL).		t og prognostiske faktorers	
to abortion on	Main outcome: Contraceptive	* Decline in teenage birth: 9/1000 → 6/1000 (NOR).		JA (mellom landene/alder).	
women's request.	use, abortions, birth + country.	* Steepest decline in abortion 18 → 10/1000 (NOR).	Var registreringen av	data prospektiv? NEI,	
Land	Main exposure: Different types of	20-24 v.o.: 53-57% in NOR (less than DEN, more than SWE).	historisk prospektiv.		
Norway, Sweden,	hormonal contraception (CHC, POP, injection, implant, LNG-	* CHC most common (ALL). * Higher birth rate than 15-19 y.o., but declined in NOR (and	Hva diskuterer forfatte		
Denmark, Iceland,	IUS. Cu-IUD).	DEN) from '08-'13.	Styrke: Use of nation		
Finland	Explanatory variables: Financial	* Abortion rate higher than all other age gr (ALL).		reproductive age – highly	
År data innsamling	assistance regarding cost of	25-29 y.o.: 38-42% in NOR (less than DEN, more than SWE).	reliable.	reproductive age mgmy	
1975-2013	contraception, availability of	* Total HC use decreased, doubled birth rate (ALL).		e-specific data on Cu-IUDs,	
	clinical guidelines, abortion	* HCH still high but increasing LNG-IUS use.		raceptive use for FIN and	
	legislation, (parental leave for	* POP more used in NOR and SWE than DEN.		ther contraceptive methods	
	both parents, accessible and	* Higher birth rates+lower abortion rates than 20-24 gr. (ALL).			
	affordable child care).	<u>-</u>	Viser forfatterne til ar	nnen litteratur som	
			styrker/svekker result	atene? JA	

Referanse: Skjeldestad FE. Prevensjonsbruken i Norge i 2005. Tidsskr Nor Lægeforen 2007;127: 2803-5			Design: Pasientserier Dokumentasjonsnivå IIb GRADE 1-2
Formål Data over nye prevensjonsvaner i Norge. «Siden det i de senere år er kommet flere nye administrasjonsformer for hormonell prevensjon og egenandelen for kvinnelig sterilisering er blitt høyere, er det ønskelig med data over nye prevensjonsvaner i Norge.» Konklusjon Flere brukere av hormonell prevensjon, først og fremst p-piller. Stabil andel spiralbrukere, overvekt av hormonspiral. Færre steriliserte kvinner. Land Norge År data innsamling	Materiale og metode Population: 1575 fertile kvinner i alderen 20-44 år. Excluded: Kvinner alder 15-19 år, ikke seksuelt aktiv siste 3 mnd, graviditetsønske. Included: Tilfeldig utvalgte 5000 kvinner fra et webpanel på 50 000 deltakere → svar 2127 → eksklusjon → 1575 kvinner 20-24 år: 23.5% - 25-29 år: 20.8% - 30-34 år: 17.3% - 35-39 år: 21.3% - 40-44 år: 17.1% Main outcome: Prev.bruk siste 3 mnd. Main exposure: Hormonell prev., Cu- IUD, kondom, samleieavh.met., sterillisering kvinne.	Resultater Hormonell prev.bruk dominerer blant kvinner <35 år. Spiral brukes av ≥35 år. 'A seksuelt aktive 20-24 år har brukt hormonell prev. siste tre mnd. Hormonell prev.bruk synker med stigende alder. Spiral og sterilisering øker med alder (1/5 i alder 40-44 år er sterilisert). Dobbelt så høy brukerrate for LNG-IUD vs Cu-IUD i alle grupper >25 år. HORMONELL PREVENSJON 20-24 år; totalt 75.1%. COC dominerer (65.9%) → VR (3.8%) → plaster (3.2%) → POP/implantat (2.4%) → IUD (Cu- og LNG-) (1.1%). 25-29 år; totalt 59.9%. COC dominerer (49.5%) → LNG-IUD (6.1%) → POP/implantat (4.0%) → VR (3.7%) → plaster og Cu-IUD (2.8%). ØVRIG 20-24 år aog 25-29 år; Flere brukte ingen prevensjonsmetode blant 25-29 år. Flere brukte samleieavh.metoder blant 25-29 år. Kondombruk relativit lik, men flest i alder 25-29 år. Flere brukte hormonell prev. blant 20-24 år Ca. 3.5 x høyere spiralbruk blant 25-29 år.	Diskusjon/kommentarer Sjekkliste: Er formålet klart formulert? JA. Var studien basert på et tilfeldig utva fra en egnet pasientgruppe? JA. Var det sikret at utvalget ikke var selektert? JA. Var inklusjonskriteriene for utvalget klart definert? JA. Er svarprosenten høy nok? NEI (41% Var alle pasientene i utvalget i samme stadium av sykdom? Irrelevant. Var oppfølgningen tilstrekkelig (type/omfang/tid) for å synliggjøre endepunktene? Irrelevant. Ble objektive kriterier benyttet for å vurdere/validere endepunktene? JA. Ved sammenlikninger av pasientseri er seriene tilstrekkelig beskrevet og prognostiske faktorers fordeling beskrevet? JA – tidl. undersøkelser. Var registreringen av data prospektiv NEI. Hva diskuterer forfatterne som. Styrke: Representativt utvalg Svakhet: Ufullstendig data for sivilstan- barnetali og utdanning. Lav responsrate, Ikke reg. mannlig sterilisering el. p-sprøy Viser forfatterne til annen litteratur som styrker/svekker resultatene? JA

		udinal study of contraception and pregnancies in the same v	vomen followed for a	Design: Kohortestudie
quarter of a century.	Hum Reprod 2010; 25(6):1415-22.			Dokumentasjonsnivå IIb
				GRADE 2
Formål	Materiale og metode	Resultater	Diskusio	n/kommentarer
Describe	"In 1981, a postal questionnaire about	The guestionnaire was completed and returned on all six	Siekkliste:	ii/kommentarer
contraceptive use	contraception, pregnancies and	occasions by 286 women which constituted 44% of the	Er formålet klart fo	rmulert? .IA
and pregnancies.	reproductive health was sent to a	original sample of 656 women.		menliknbare i forhold til
una pregnancies.	random sample (n = 656) of 19-year-	original sample of 600 women.	viktige bakgrunnst	
"Describe	old women resident in Gothenburg.	CONTRACEPTIVE USE	Er gruppene rekru	
contraceptive use	Sweden. The responders were	19 v.o.: 91% response rate.		ningsgruppe? JA (kvinner).
and pregnancies in	contacted again every fifth year."	- No contraception = 35%.		individene representative
the same women		- COC = 48%.		olkningsgruppe/populasjon?
followed		- COC+condom = 1%.	JA.	3.3
prospectively from	Population: 656 women born in 1962	- Only condom = 14%.	Var studien prospe	ektiv? JA.
19 to 44 years old of	living in Gothenburg.	- Cu-IUD = 1%.	Ble eksposisjon og	utfall målt likt og pålitelig i
age."	iiving in Coulciburg.	- POP = 4%.	de to gruppene? J	A – 6 aldersgrupper.
Konklusjon	Exclusion criteria: Random sample of	- LNG-IUS, IUD+condom, depot gestagen/implant, other	Ble mange nok per	soner i kohorten fulgt opp?
	every fourth woman of 2621	method = 0%.	JA (>80% respons	rate hvert år, men kun 44%
"Choice of	residents. Excluded if no reply after	- Birth = 5%.	svart ved hver anle	
contraception was	reminder (2 and 4 weeks).		Er det utført frafall	sanalyser? JA.
strongly related to	Inclusion criteria: Women born in	24 y.o.: 81% response rate.		en lang nok til å påvise
age and parity, and the cumulative total	1962 and 19 y.o. residing in	- No contraception = 24%.	positive og/eller ne	
number of	Gothenburg.	- COC = 51%.		til viktige konfunderende
pregnancies at 44		- Only condom = 12%.	faktorer i design/g	
years of age, and	Main outcome: Contraceptive use and	- Cu-IUD = 11%.	Er den som vurder	
contraceptive	pregnancies.	- POP = 2%.		indet gruppetilhørighet?
choice was related	Main exposure: Contraception (COC,	- COC+condom, LNG-IUS, IUD+condom, depot	Irrelevant.	
to age at first	condom, Cu-IUD, LNG-IUD, POP,	gestagen/implant, other method = 0%.		
pregnancy."	depot gestagen/implant, other),		Hva diskuterer forfatte	rne som.
programoy.	reproductive history.	29 y.o.: 90% response rate.	Styrke -	
Land	Explanatory variables: Smoking,	- No contraception = 26%.	Svakhet Unable to as	
	height, weight, BMI.	- COC = 22%.	compliance, adherenc	e to therapy and
Sweden		- COC+condom = 3%.	persistence of use.	
Ar data innsamling			Viser forfatterne til anı	
1981-2006			styrker/svekker resulta	atene? JA.
		- POP = 3%.		
		- Depot gestagen/implant = 3%.		
		- Other method = 19%.		
		- IUD+condom = 0%.		

Formål To determine prescription contraceptive use in the UK. Popu (THIN prima prima prima prescription prima prima prima prima prima prima prima prima prescription prima pr	re study. BJOG 2014;121:53–61. Materiale og metode ulation: Women in The Health Improvement Network	Resultater		Dokumentasjonsnivå IIb GRADE 1-2
To determine prescription (THIN prima in the UK.		Popultator		GRADE 1-2
To determine prescription (THIN prima in the UK.		Pacultator		
prescription (THIN prima in the UK.	ulation: Women in The Health Improvement Network	Resultatei	Diskus	sjon/kommentarer
oral contraceptives with I with I method, over one-third did not continue use beyond 3 months. This supports current UK guidelines recommending a follow-up consultation with healthcare professional 3 months after the first prescription of COCs.» Land United Kingdom Ar data innsamling 1 Jan – 31 Dec 2008 Minimum Mi	IN) aged 12-49 years in 2008, registered with their nary care doctor for at least 5 years, and with a scription history of at least 1 year were included. ering 6.2% of the UK population. 185 women aged 12-49 years with ≥5 years registered PCD and ≥1 year computerised prescription history. 054 women identified as user of the relevant traceptive methods during the study period. These nen were stratified according to previous use of scription contraceptives: Past users (n = 160 996) and users (n = 33 058), whereas new users were stratified two subgroups consisting of prior contraceptive users 18 597) and first-time users (n = 14 461).	- 1.5%; patches had the lowest prevalence (0.1%). New users of COCs were younger, with a mean age of 19.2 years. New users of IUDs had the highest mean age, with 35.2 years for Cu-IUD and 38.4 years for LNG-IUS. Within 1 year, 9.8% of new COC users witched to alternative COCs, and 9.0% switched to a tifferent method. Among new COC users who did not switch method, 34.8% did not continue use beyond 3 months, and 50.1% discontinued use after 6 months. Similar pattern with POPs. Prior users of contraceptives were more likely to switch to an alternative method than to a different brand of COCs. Among users of LARCs, first-timers had higher continuation rates, mostly LNG-IUS. Those using progestogen-only injections were least likely to use only that method. For all except one method, the majority who switched methods changed to an oral contraception. The exception was first-time Cu-IUDs, whom switched to LNG-IUS.	* Var studien ba en egnet pasien var get sikret t selektert? NEI — var inklusjonis definert? JA * Er svarprosent var alkusjonis definert? JA * Er svarprosent var alkusjonis tadium av syko * Var oppfølgnin (type/omfang/tid endepunktene? * Var oppfølgnin seriene tilstrekk prognostiske fal beskrevet? Irrel * Var registrerin NEI Hva diskuterer f Styrke: Represent to age, sex and de more reliable than Svakhet: Some Lin geographically m sample size, just I geographically m sample size, just I and not actual us contraception issi	It utvalget ikke var selektert. kriteriene for utvalget klart ven høy nok? NEI (33.8%) tene i utvalget i samme lom? Irrelevant gen tilstrekkelig i) for å synliggjøre Irrelevant riterier benyttet for å endepunktene? JA kninger av pasientserier, er elig beskrevet og ktorers fordeling evant gen av data prospektiv? orfatterne som. attve for the UK (with respect mographic), use of THIN – patient surveys. (G-US users misclassified as lusion criteria excluded oblie women – 10-15% smaller based on prescriptions issued s, some hormonal under for non-contraceptive use til annen litteratur som

Apı	pendix	2 - S	pesifisering	arbeidso	ppgaver
י אי			P		PP3~:0.

See next page.

Spesifisering arbeidsoppgaver for masteroppgave

mellom stud. med. Helene Marie Agejeva Jensen og hovedveileder Finn Egil Skjeldestad, ISM, UiT

for prosjektet

Postponing parenthood: Use of hormonal contraception before first childbirth

Tabellen angir arbeidsoppgaver avtalt mellom student og veiledere i starfasen av prosjektet.

Oppgave	Studenter	Veiledere
Ide		X
Litteratursøk	X	(x)
Litteraturevaluering	X	(x)
Prosjektbeskrivelse	X	(x)
Protokol	Inngår som	x
	delprosjekt	
Søknad REK/NSD (DPIA)/FHI		x
(Reseptregisteret/MFR)		
Andre søknader; finansiering		X
Lage "case-report-form"	Ikke aktuelt	
Identifisere deltakere		X
Rammer for datainnsamling - logistikk		x
Datainnsamling		x
Korrektur, samordne sjekklister	Ikke aktuelt	
Dataregistrering	Ikke aktuelt	
Korrektur data		x
Analyseplan	X	(x)
Analyser	(x)	X
Rapport/hovedoppgave (alle faser)	X	((x))
Andre oppgaver		Ikke spesifisert

Helene Marie Agejeva Jensen låner data fra prosjektet "Use of hormonal contraception in the Nordic countries" til mastersoppgaven. Masteroppgavestudenten er innforstått med at hun ikke har eierskap til data. Forfatterskapsrettigheter kvalifiserer hun seg for gjennom dette arbeidet og senere omskriving til artikkel. Nærmere avtale om publisering gjøres etter at oppgaven er innlevert.

Tegnforklaring: x:hovedansvarlig; (x):med hjelp; ((x)):med noe hjelp

Tromsø 30.04.2020

Helene Marie Agejeva Jensen Stude med.

Finn Egil Skjeldestad Hovedveileder Here M. A. Jensen Fishfillestad

