

# 

**Citation:** Panagiotakopulu E, Buckland PC, Wickler S (2018) Is there anybody in there? Entomological evidence from a boat burial at Øksnes in Vesterålen, northern Norway. PLoS ONE 13(7): e0200545. https://doi.org/10.1371/journal. pone.0200545

Editor: John P. Hart, New York State Museum, UNITED STATES

Received: December 27, 2017

Accepted: June 28, 2018

Published: July 27, 2018

**Copyright:** © 2018 Panagiotakopulu et al. This is an open access article distributed under the terms of the Creative Commons Attribution License, which permits unrestricted use, distribution, and reproduction in any medium, provided the original author and source are credited.

Data Availability Statement: All relevant data are available at Harvard Dataverse Network, at (https:// dataverse.harvard.edu/dataset.xhtml?persistentId= doi:10.7910/DV/N/YOQWH3). The feather pillow is deposited in Tromsø University Museum and available on request to Tromsø University Museum by contacting: Stephen Wickler, Researcher at Tromsø University Museum, email: stephen. wickler@uit.no; or Marit Anne Hauan, Director of Tromsø University Museum, email: marit. hauan@uit.no. Access to the insect material in Edinburgh GeoSciences can be obtained through **RESEARCH ARTICLE** 

# Is there anybody in there? Entomological evidence from a boat burial at Øksnes in Vesterålen, northern Norway

### Eva Panagiotakopulu<sup>1®</sup>\*, Paul C. Buckland<sup>2®</sup>, Stephen Wickler<sup>3®</sup>

1 School of Geosciences, University of Edinburgh, Edinburgh, United Kingdom, 2 Den Bank Close, Sheffield, United Kingdom, 3 Tromsø University Museum, Department of Cultural Sciences, University of Tromsø, Tromsø, Norway

 $\ensuremath{\mathfrak{O}}$  These authors contributed equally to this work.

\* eva.p@ed.ac.uk

# Abstract

Although there are several well preserved Viking boat burials from Norway, until recently palaeoecological research on their context has often been limited. Research on fossil insect remains in particular can provide valuable forensic information even in the absence of an actual body. Here we present archaeoentomological information from a boat burial at Øksnes in Vesterålen, northeast Norway, an area where Norse and Sami traditions overlap. Excavated in 1934, organic preservation from the burial was limited to parts of the boat and a clump of bird feathers which were preserved in the Tromsø University Museum, and from which fossil insects were recovered. The insect assemblage from Øksnes includes the blow-fly, *Protophormia terraenovae* (Rob.-Des.), which indicates exposure of the body and the probable timing of the burial. The high numbers of the human flea, *Pulex irritans* L. from among the feathers, suggests that these, probably from a pillow under the corpse, originated from within a domestic context. Deposition of flowers as part of the burial is discussed on the basis of the insect fauna. The absence of a body and any associated post burial decay fauna implies its exhumation and disposal elsewhere and this is discussed in the context of other exhumed medieval burials and Saga and other sources.

# Introduction

'Bog bodies,' burials, usually solitary, preserved in wetlands, have been the source of endless fascination amongst both the general public and the more specialist archaeological community [1–4]. Examples, usually found during the process of peat cutting [5–6], range in date from the Late Bronze Age to the medieval period and inferred reasons for burial include murder victims, sacrifice to chthonic deities, disposal of potential zombies or simply those lost on the moors. Classical, Saga and later sources provide examples of all. To this list must be added more formal burials in containers, either coffins or boats, where at least partial preservation has been engendered by either anaerobic conditions or waterlogging, the Viking age ship burials of Gokstad and Oseberg being perhaps the best known examples [7]. Similarly furnished



contacting Eva Panagiotakopulu, Senior Lecturer, School of GeoSciences, University of Edinburgh, email: eva.p@ed.ac.uk; or Graham Walker, Technical Officer, School of GeoSciences, University of Edinburgh, email: <u>G.Walker@ed.ac.</u> uk.

**Funding:** The author(s) received no specific funding for this work.

**Competing interests:** The authors have declared that no competing interests exist.

interments are widespread around the North Sea and Baltic at least from the seventh century to the imposition of Christianity, with recently excavated examples ranging from Scar on Sanday, Orkney [8] and Swordle Bay on Ardnamurchan, western Scotland [9] to Salma in Estonia [10]. Older finds, however, may still provide new evidence where material survives in museum collections and this paper considers a find made in Arctic Norway nearly a century ago and preserved in the Tromsø University Museum. It uses the entomological evidence to examine the nature and context of the grave and the absence of a body.

## The context

During road construction in 1934 at Øksnes on Skogsøya in Vesterålen, an island group off the northwest coast of Norway, Lat. 68° 52' 38"N; Long. 14° 58' 22"E (Figs <u>1</u> and <u>2</u>), the base of a wooden boat estimated to have been 8-10m long, was recovered from an adjacent peatbog (Fig <u>3</u>).

In the publication of the excavation results, Gjessing [11] argued that the boat was part of a burial from the Viking Age (AD 800–1050). Beneath a low mound in the bog, the boat lay within a stone ring or kerbing (Fig 4). Unfortunately, earlier peat cutting had led to the loss of the bow and stern sections of the boat, and less than 4m of the midsection survived, including the keel, with two planks either side and the outline of two additional planks with caulking remains on one side, and two frame fragments (Fig 2). The planks had been sewn together with a discontinuous technique using twined root fibres passing through paired sets of holes along the plank edges. The planking joints had been caulked with spun wool twisted into narrow strips. Gjessing (idem) suggests that the boat had been covered with birch bark as remains of this were recovered under the boat planks.

Details of the position of any burial within the boat are uncertain and the only surviving grave goods were a mass of feathers and fragments of woollen textile, interpreted as a pillow or duvet by Gjessing (idem), an iron axe and hair from a hide. The pillow may have placed beneath the head of a corpse (Fig 3), but there was no evidence of a body. Despite the heavily corroded state of the axe, Gjessing was able to relate it to a typology of similar pieces from Viking contexts (Jan Petersen Type E) dated from the second half of the 9th century to early 10th century. The coarse woollen cloth had been woven using a technique which was quite common in the Viking period [12], and the age has been confirmed by radiocarbon dating to 888–994 cal AD at two sigma (TRa-2953). The feathers have been identified as belonging predominantly to 'white headed' gulls, Lariidae, and part of the assemblage was identified to belong to ducks, Anseriformes, possibly eider, and to the cormorant *Phalacrocorax carbo* (L.) [13]. Clusters of animal hair were also found with the textile and Kirkinen [14] suggests that these had been attached to a hide which had been used to wrap the body of the deceased, although it could equally have been part of a cloak or other clothing. Kirkinen (ibid) has identified the hair as deriving from a bovid, most likely representing domestic cattle (*Bos taurus* L.).

Although the Øksnes find and its deposition is unique in terms of detail, it resembles other boat burials from northern Norway, including a boat grave from Føre, also in Vesterålen not far from Øksnes, excavated in 1989 [15]. This boat, however, was clinker-built with iron rivets and contained the remains of a female with a variety of grave goods, including an axe, a more typical Viking Age burial. Of the more than 30 Iron Age boat burials documented in northern Norway, predominantly from the Viking Age, the Øksnes find is the only instance of interment in a bog.

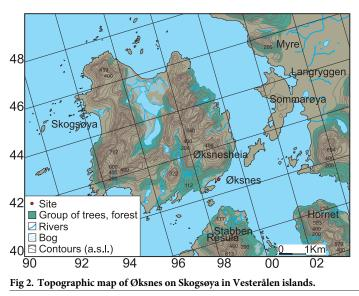
# Methodology

The feathers from the Øksnes burial are preserved in the Tromsø University Museum and were made available for study (Fig 5). The greater part of the feathers is kept as recovered,



Fig 1. Location map of Øksnes, northern Norway. https://doi.org/10.1371/journal.pone.0200545.g001

while a sample of the material had been placed in an ethanol based liquid shortly after excavation. Both of these were subsampled and studied under a low power stereomicroscope. On close inspection, it was decided that the material which was kept as recovered (Fig 5), without use of chemicals, was more appropriate for this study as the ethanol based medium had become dark over time and was strongly aromatic, which made microscope study difficult. About 1/6 of the material was examined during two visits to Tromsø and the insect remains separated. These were identified using the Osborne Collection of Coleoptera, housed in the School of Geosciences, Edinburgh University, and relevant entomological keys. Although during handling the material tended to be fragile and prone to further fragmentation, preservation was very good and identification to species level was possible in most cases. The insects are currently deposited at the School of GeoSciences, University of Edinburgh.



https://doi.org/10.1371/journal.pone.0200545.g002



Fig 3. Photograph of the Øksnes boat burial excavation from Gjessing 1941.

https://doi.org/10.1371/journal.pone.0200545.g003

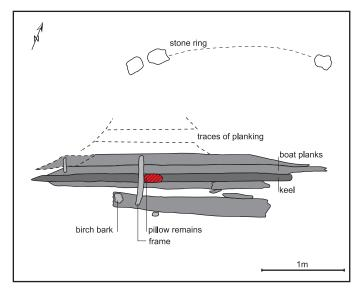


Fig 4. Plan drawing of the Øksnes boat burial redrawn from Gjessing 1941 by Adnan Icagic, Tromsø University Museum.

https://doi.org/10.1371/journal.pone.0200545.g004

PLOS ONE






Fig 5. Photograph of the Øksnes feathers A. kept as found B. preserved in an ethanol based liquid. https://doi.org/10.1371/journal.pone.0200545.g005

Taxa	S1
Coleoptera	
Carabidae	
Patrobus atrorufus (Strom.)	1
Hydrophilidae	
Cercyon haemorrhoidalis (F.)	
Cryptopleurum minutum (Fab.)	
Leiodidae	
Catops sp.	
Staphylinidae	
Phyllodrepa floralis (Payk.)	
Anthobium melanocephalum (Ill.)	
Olophrum assimile (Payk.)	
Othius sp.	
Elateridae	
Athous subfuscus (Müll.) (larva)	
Byturidae	
Byturus tomentosus (Deg.)	
Latriidae	
Latridius pseudominutus (Strand)	
Siphonaptera	
Pulicidae	
Pulex irritans L.	35
Diptera	
Heleomyzidae	
Heleomyza borealis Bohe.	
Sphaeroceridae indet.	
Calliphoridae	
Protophormia terraenovae (RobDes.)	12

#### Table 1. Insect assemblage from the Øksnes burial.

<sup>a</sup>The numbers represent Minimum Numbers of Individuals (MNIs).

https://doi.org/10.1371/journal.pone.0200545.t001

# Results

The material sorted from the feathers includes beetles (Coleoptera), flies (Diptera) and fleas (Siphonaptera). The results are presented in <u>Table 1</u>, where Coleopteran taxonomy follows Böhme [16].

Thirty-five specimens of the human flea, Pulex irritans L., were recovered from amongst the feathers (Fig 6). P. irritans is now a cosmopolitan, if increasingly rare ectoparasite on humans. It is also recorded from domestic animals, cat, dog and pig, and also from badger and fox, with casual occurrence on a wide range of other hosts [17]. Biogeographic and phylogenetic research place the origins of this species in South America with the Guinea pig as a primary host [18–19]. Although known for their ability to jump and reach alternative hosts, breeding requires animals with a relatively permanent abode, a base camp, home or nest [20]. In low temperatures, human fleas can survive for several months in the clothes of their hosts, and within domestic areas, including barns and stables, where body heat and decaying of excreta of potential hosts provides an artificially warmed habitat. Flea eggs may hatch into larvae in about 3-4 days, or longer depending on microclimate. The flea larvae, are eyeless and avoid light [21], feeding primarily on adult flea debris, dried faecal blood from adult fleas and infertile flea eggs [22–24]. They have been reported to consume other organic materials, including skin and feathers, and the pillow would initially have provided habitat for them. Temperature and humidity are, however, important for the survival of the larvae [25, 26], and they would not be able to withstand prolonged temperatures below freezing. Larvae generally undergo




Fig 6. Fragmented specimens of human fleas, *Pulex irritans* L., recovered from amongst the pillow feathers. https://doi.org/10.1371/journal.pone.0200545.g006



Fig 7. Calliphorid puparia, *Protophormia terraenovae* Bohe., recovered from the feathers in the Øksnes burial. Probably this was the area where the head of the dead person lay on the pillow and the maggots would have been feeding on the body. https://doi.org/10.1371/journal.pone.0200545.g007

three moults and after a pupal stage of roughly four weeks spent in a cocoon constructed of faecal and other debris, the adults emerge and search for their first blood meal [25]. Human flea infestations may be severe [27] and they may also be secondary vectors of Plague. As would be expected, the European fossil record of *P. irritans* is extensive, ranging from the Neo-lithic in the south of France to medieval Oslo [28]. Its most northerly fossil record is from the clothing of sailors wrecked on Nova Zemlya in Barent's ill-fated expedition of 1596–7 [29]. Improved hygiene, particularly the invention of the vacuum cleaner, has virtually eradicated the species from northern Europe and it was last recorded in Norway in 1948 [21].

The remainder of the insect assemblage is dominated by dipterous puparia, primarily blow flies, Calliphoridae (Fig 7). *Protophormia terraenovae* (Rob.-Des.) is widespread in the northern Holarctic and is common throughout Scandinavia [30]. Recorded frequently from garbage heaps as well as human and animal corpses, and occasionally responsible for myiasis in domestic animals, the fly oviposits on exposed rather than buried carrion [31]; Rognes [30] has noted a preference for human bodies in Finland, although this is clearly not exclusive [32–34]. The maggots tend to pupate on the carcasses [35–36], seldom moving more than 0.5m away from the corpse. Development takes around 11 days from egg to adult at 27°C, although the cycle might be protracted up to eight weeks in very low temperatures [35, 37]. Although cold resistant, it cannot breed in temperatures below 10°C and as a result in Scandinavia it tends to be more abundant in July. In Finland it is the most common blowfly in spring and it may have two generations in a year [30]. Erzinclioğlu [38] noted the occurrence of its puparia in some



Fig 8. Beetles recovered from the feathers from the Øksnes burial. https://doi.org/10.1371/journal.pone.0200545.g008

numbers in the nasal cavities of one of the Lateglacial Condover mammoths from England and there are older records from similar places in woolly rhinoceros and steppe bison skulls from Belgium [39–41].

The fly assemblage also includes a puparium of *Heleomyza borealis* Bohe. and a fragmented sphaerocerid puparium. *H. borealis* feeds on proteins in decaying meat and faeces, preferring dark and squalid environments [42-43]. It is cold resistant [44] and one of the few common flies in the High Arctic, with fossil records from Norse and Inuit sites in Greenland [45, 43]. Sphaerocerids are also often associated with forensic cases [31], although they occur widely in decaying plant and animal materials and many species have yet to be described in the larval stages [46]

The few beetle sclerites (Fig 8) were fragile and tended to break up during identification. Species are all represented by single individuals. The ground beetle *Patrobus atrorufus* (Strom.) is a eurytopic species, found in a variety of damp environments, from meadows to forests. It is favoured by human activities and may be found in pasture and cultivated areas [47]. *Cryptopleurum minutum* (Fab.) is similarly widespread, occurring in carrion as well as dung, compost and other decaying plant materials [48], habitats shared with the other hydrophilid present *Cercyon haemorroidalis* (F.) although this is also recorded from birds' nests and in fresh carrion [49]; the genus *Catops* is also known from carrion, but can occur in plant litter [50]. As in most Arctic assemblages, there are examples of omaliine rove beetles. *Anthobium melanocephalum* (Ill.) is a species associated with forest litter but is also found in rotten fungi [51–52], while *Phyllodrepa floralis* (Payk.) is frequently synanthropic in the northern part of its range, breeding in hay and similar accumulations of plant debris [53–54]. *Olophrum assimile* (Payk.) is similarly a litter species, although it is not synanthropic. *Othius* sp. is found in leaf litter, heathland and woodland margins [49], Whilst the click beetle *Athous subfuscus* (Müll.) has been recorded from grassland and heather [55] and from woodland margins [49], its larvae live in the ground from November to May when they move closer to the upper soil layers to feed on pupae, larvae and cocoons of other insects [56].

All these species have Lateglacial and Holocene fossil records, although *A. melanocephalum* is only known from a single site in the Apennines [57].

The mould feeding beetle Latridius assimilis (Mann.) (= pseudominutus (Strand)) may be found in haystacks, in mouldy hay and straw, but also in fungi and occasionally under bark. In Scandinavia it has been collected in the wild in wood litter and mouldy vegetable matter, although much of the habitat data is confused with the similar *L. minutus* [58]; it appears to be largely synanthropic in the northern part of its range, occurring in cellars, barns, houses and stables; and it is a frequent component of archaeological insect assemblages including those from medieval Langenes in the Vesterålen islands [59], Reykholt in Iceland [60], Gardar and other Norse farms in Greenland [61, 62]. In contrast, the burial provides the first record of Byturus tomentosus (Deg.), the raspberry beetle. As its English vernacular name suggests, it may be a pest on cultivated raspberries, *Rubus idaeus* L., breeding in the drupes, but it also breeds in other Rubus spp. Stenseth [63] has studied the life cycle of this beetle in the Oslo region, where newly emerged adults leave pupal chambers in the soil during the first part of May when temperatures exceed 10° C, and became established on raspberry canes between one and two weeks before flowering. The adults feed on a variety of flowers and oviposition into the developing fruit takes place during the flowering season, in Norway during late June or July. Further north, emergence is likely to be delayed to later in the summer. Both Strand [64] and Lindroth [65] only record the species as far north as the southern part of inner Nordland, although it extends further north into Swedish Lapland.

#### Interpretation

Interpretation of the Øksnes boat 'burial' presents an immediate problem: was there a body and if so, where is it? At Kvalsund at least four boats had been buried in pits in a peat bog with evident ritual but no burials [66–67]; at Øksnes the insect evidence is conclusive for the previous presence of a body. It has been assumed that peat acidity was sufficient to accelerate the process of decomposition, yet as the numerous bog bodies show [1], bogs are more likely to preserve than destroy. Whilst bone may be partially if not wholly dissolved [68], flesh and some internal organs are tanned and differentially preserved [69].

In the absence of a body, the preserved material from the boat burial reveals forensic information which is quite unique. Part of the fauna is associated with the items within the burial, e.g. the feathers as part of the pillow and perhaps its previous use. A component of the fauna is associated with the burial itself and the decomposition process, whilst several of the Coleoptera may provide information about the surrounding natural environments, although there is a problem as to whether these entered the burial prior to inhumation or were part of the peat deposits in the area where the burial took place. Although the small boat is unlikely to have had a resident inboard fauna, the beetles recovered could have been introduced in hay used as dunnage in the boat [70].

One of the species recovered, *B. tomentosus*, could have also entered the burial with flowers. The presence of flowers, perhaps left on the pillow, would not be out of place in a burial, for decoration, to disguise the putrid smell of decay, or as part of the burial ceremony. There is evidence of flowers in burials from the Neolithic onwards in Scandinavia [71], and pollen from a Neolithic stone cist in southern Sweden, dated to 2040–1690 cal BC shows that wood anemones, *Anemone nemorosa* L., were deposited with the body [72]. Pollen of the marsh gentian *Gentiana pneumonanthe* L. was also recovered from a Bronze Age (1500–900 cal BC) cairn at Hisingen in Göteborg, Sweden, implying deposition of flowers into the grave [73], and a single flower of yarrow, *Achillea millefolium* L. was recovered from the early Bronze Age oak coffin burial of the Egtved burial, c. 1390–1370 BC, in Vejle, Denmark [74] There also appears to have been flowers in the Oseberg ship burial [75] and both Cichoriaceae and Asteraceae flowers were found in late medieval graves at Hamina in Finland [76].

The fly fauna from the feather pillow leaves no doubt that there had been a body in the grave. As in numerous other forensic cases, *Protophormia terraenovae* would have oviposited on exposed parts of the body, perhaps the deceased's head lying on the pillow. Maggots would appear on the body several days after death and the fact that all *P. terraenovae* puparia found were eclosed indicates that the body had not been buried immediately after death, allowing the flies to complete their life cycle. The length of time between death and recovery of the body is difficult to estimate in that the development time of this calliphorid is dependent upon ambient temperature and moisture [77–79]. In addition, death could have equally taken place in the winter, with the body remaining frozen before blowflies took possession of the corpse during a warmer interval, prior to burial. However it is notable that there is little evidence of species associated with later stages of decay and burial [31, 80–82] posing questions about the reason behind this.

The fleas recovered from the pillow feathers provide a further problem. All were adult human fleas and there were no bird fleas or lice. The fleas may have moved into the pillow seeking warmth after the demise of the human, since fleas tend to abandon rapidly dead hosts [83], but the bilges of even a small boat, wet, saline and foul, would not have offered a suitable retreat. It is possible that the pillow came to the burial from elsewhere where the feathers had provided a nesting area for the larvae to develop [84], although there is no evidence of a breeding population, unemerged individuals or cocoon fragments, perhaps as a result of preservation. Newly emerged fleas can cope with starvation for longer periods, in particular at low temperatures [85–86], lasting in diapause without a blood meal for several weeks. The low temperatures in the grave, make it unlikely that the recovered imagines had completed their development and emerged after the burial of the pillow.

Fleas tend to abandon dead hosts [83] and although Bacot [87] observes that starving *P. irritans* may survive up to 135 days, in this particular case, there was no way out.

#### The archaeological context

As a result of the nature of the excavation, there is limited information about the burial or specific details about the Øksnes burial. The forensic entomology, however, clearly indicates that this was a burial, rather than a cenotaph. No bones or tissue were recovered although the preservation of the feathers indicates that at least within this particular area of the bog the conditions were ideal. In terms of the insect fauna associated with death assemblages, arguing from an absence, the lack of a subterranean post-burial fauna would suggest that the corpse was removed either relatively soon after interment or the burial was at the end of the summer and the body had been removed before the ground warmed up over the following summer.

Discussion still continues about the ethnic origins of the deceased. Based on evidence for sewing, a common Sami boat building technique, Gjessing [11] and later Westerdahl [88–89] proposed a Sami origin for the Øksnes vessel. However, Gjessing's assertion that the boat had been sewn together with reindeer sinew (idem), which he defined as a Sami trait, has been

proved wrong by later analysis confirming the use of root fibres. Pedersen [90] rejects these interpretations and suggests that the boat was a Norse vessel. However, sewn boats go back at least to the Bronze Age [91], and there are both Pre-Roman Iron Age (e.g. Hjortspring in Denmark [92]) and Roman examples (e.g. Aquileia, Italy [93]). It is not possible to tie the boat construction with any ethnic group [94], the technique remaining in use into the early twentieth century around the White Sea [95].

Boat burials are commonly associated with Norse Late Iron Age traditions [96], although in this case the story might be more complex. The use of birch bark in the boat and possible wrapping of the body of the deceased in cattle hide provide some additional clues. There are medieval Sami burials where there is evidence for wrapping bodies in birch bark or reindeer hides [97, 98] and there is evidence for the use of cattle hide wrapping in Late Iron Age burials in Fennoscandia, for example, burial 40, of a female, at Kaarina Kirkkomäki [99] and a grave from Köyliö Cemetery C [100], both in Finland.

Although there has been some discussion about gender in relation to burial practices, neither the cattle hide nor other objects in the burial are associated with either male or female individuals. Axes for example have been found deposited with females, as in the Føre burial [15]. Although social status may be evident from grave offerings, there is little evidence that different items can be assigned to different genders.

The inclusion of the pillow in the boat burial might provide some additional clues. Pillows and quilts of feathers and down are known from high-rank burials dating to the Late Iron Age in Scandinavia and Western Europe [101], although these data partly reflect the limitations imposed by preservation and sites researched. The best known ship burial where a feather pillow was recovered is Oseberg, dated dendrochronologically to AD 834. Also from Norway, both the Gokstad ship burial, dated to AD 892 [7, 102] and the chamber grave at Haugen, Tune, in Østfold, dated to AD 910 [7] included feathers, perhaps from a pillow or a quilt. An older example comes from a late Vendel ship burial at Valsgärde in Sweden (grave 6, c. AD 750, Arwidsson 1942) [103]. There are various other examples (e.g. Jelling (ca. 970 AD) and Mammen (ca. 970-1080 AD) in Denmark, grave 390 at Luistari, Finland (900-950 AD), various graves at Birka, Sweden (e.g. two 9th century graves, 579 and 825 [104], and 30 later graves [105]), whilst the earliest evidence in northern Europe is a feather pillow from the 7th century Sutton Hoo ship burial [106]. The inclusion of a feather pillow at the Øksnes burial might reflect a long tradition of exploitation of feathers and down in northern Norway. The oldest reference to trade in *fugela federum*, bird feathers, is the account Ohthere of Hålogaland gave to King Alfred of England about AD 890 mentioning that the Sami used fugela federum to pay taxes [107, 101]. That feather pillows might have more significance than as a luxury item is hinted at in Erik the Red's Saga, where the seeress Thorbjerg has a cushion on the high seat which was stuffed specifically with chicken feathers.

#### An empty grave

Penecontemporaneous disturbance of burials has recently been discussed in both the Anglo-Saxon and Scandinavian context [108] and the rather simplistic hypothesis of 'grave robbing' has been subject to scrutiny. At both Gamla Uppsala and Vendel, Klevnäs [109, 110] considers the possibility that disturbance reflects part of the process of adoption of Christianity, although other reasons are considered. In Iceland, graves were opened and the occupants reburied in consecrated ground [111] and Christian cemeteries were cleared when farms were abandoned or relocated. Vésteinsson [112] also notes Saga and other sources for this practice. Øksnes differs, as Gjessing [11] observed, in its liminal location of a single grave mound in a bog, although he drew parallels with other boat graves. Klevnäs [109] does refer to the possibility of

the exhumation and disposal of presumed revenants and a recent study of the human bones from a pit at Wharram Percy in East Yorkshire [113] provides a more graphic medieval example. Mutilated burials, where the head had been placed between the legs in Roman and Anglo-Saxon contexts, had earlier been considered by Harman et al. [114], who also raise the possibility of the walking dead, although they are more inclined to sacrificial explanations. The medieval Icelandic literature has recently been extensively reviewed by Jakobsson [115], and Caciola [116] provides a more theoretical review on a broader European scale. In the Saga literature, the case of Killer Hrapp in Laxdale Saga is perhaps the best known and most pertinent. Hrapp, a refugee from the Hebrides, had been a thug and bully during life and his wife, Vigdis, did not dare oppose his wishes in death. He insisted on burial upright at the threshold of his farm, neither inside nor out, and he continued to menace the occupants from the threshold, killing most of the servants. He also continued to cause problems for other farmers in Laxardalur, until they petitioned the local chieftain, Hoskuld, who dug up the corpse and reburied it away from the farms and their livestock, although he still haunted the region. Hrapp's son, Sumarlidi, who had inherited the farm, went insane. Later Hrapp turns his attention to a nearby farm, Hjardarholt, where Hoskuld's son, Olaf had taken up residence. Again standing at the threshold, he frightens off Olaf's servant and then breaks a spear thrust at him by Olaf, keeping the spearhead. Olaf then digs up Hrapp's body, which is perfectly preserved and has his spearhead with it. He has the corpse burnt and his ashes taken out to sea. There is no more haunting. Similar episodes of haunting, exhumation and reburial or cremation occur in several other Sagas [115]. The fight between the undead Glam and Grettir, with its echoes of Beowulf, also involves an outsider-Glam was a Swedish immigrant to Iceland. In life, potential revenants, like witches, are often marginal to the community and it is equally significant that Grettir, who has at least a little of the troll about himself, finds his eventual downfall, as Glam predicts, in his fear of the dark. It is difficult to comprehend how the dark and unknown circumscribed each isolated community, be it farm, fishery or village and one easily falls into the trap of ascribing modern neuroses to the past [117].

What is attested in the case of Øksnes, is the burial of a body, perhaps shipwreck victim ashore (see <u>S1 File</u>) or of an outsider marginal to the community, followed shortly afterwards by its exhumation.

# Conclusions

Although limited preservation as a result of human impact and peat cutting in the area has set limitations for the archaeological study of the Øksnes assemblage, several decades after the excavation of the boat the study of the insect remains from the feathers recovered from the site provided new data about aspects of the burial. With results which range from the surrounding environment to intimate information about the particular context, fossil insects provide some interesting details:

- Although there is no deceased, *Protophormia terraenovae* indicates that there had been a burial, associated with the feather pillow, and that the corpse had been exposed for several days before burial.
- The beetle and the fly information point to a burial during a period of warm weather, perhaps the end of spring or summer.
- The evidence from *Pulex irritans*, the human fleas, found within the feathers, indicates that the pillow deposited in the boat had probably come from a domestic context.

- The beetle fauna recovered was typical of hay assemblages, perhaps from the bilges of the boat, whilst species such as *Byturus tomentosus* might suggest that flowers had been deposited with the burial.
- The lack of a body coupled with the lack of post burial fauna would support the hypothesis that the corpse had been removed and disposed of elsewhere; historical and Saga sources point to similar examples of exhumations because of perceived revenant activities.
- Past burial insect assemblages are a powerful tool for the understanding of these forensic scenes. Fossil insect and paleoecological research have the potential to significantly enhance our understanding of grave assemblages adding much needed detail both about the particular sites and specific data on the environment and the social context of the burial, even in the absence of an actual body.

# Supporting information

**S1 File. A possible scenario.** (DOCX)

# Acknowledgments

The Department of Archaeology, History, Religious studies and Theology, University of Tromsø and in particular Hans Peter Blankholm are thanked for their support during this research. The Tromsø University Museum is thanked for access to the material and also Dr. Jostein Kjærandsen is warmly acknowledged. A. Panayiotakopoulos is thanked for help with the illustrations. Comments by the editor, John Hart, and an anonymous reviewer were gratefully received. Last, but not least, colleagues from the research group Joint Proxies are acknowledged for helpful discussions and support.

## **Author Contributions**

Conceptualization: Eva Panagiotakopulu, Paul C. Buckland, Stephen Wickler.

Data curation: Eva Panagiotakopulu, Stephen Wickler.

Formal analysis: Eva Panagiotakopulu.

Investigation: Eva Panagiotakopulu, Paul C. Buckland, Stephen Wickler.

Methodology: Eva Panagiotakopulu, Paul C. Buckland, Stephen Wickler.

Writing - original draft: Eva Panagiotakopulu, Paul C. Buckland, Stephen Wickler.

Writing - review & editing: Eva Panagiotakopulu, Paul C. Buckland, Stephen Wickler.

#### References

- 1. Glob PV. The bog people: Iron Age man preserved. London: Faber and Faber; 1969.
- Turner RC, Scaife RG. Bog Bodies. New discoveries and new perspectives. London: British Museum Press; 1995.
- 3. Sandars K. Bodies in the bog and the archaeological imagination. Chicago: University of Chicago Press; 2009.
- 4. Chapman H. The Landscape Archaeology of Bog Bodies. Journal of Wetland Archaeology 2015; 15: 109–121.
- 5. Asingh P. The Grauballe Man. A well preserved Iron Age bog body. Old and new examinations. In: Lynnerup N, Andreasen C, Berglund J, editors. Mummies in a New Millenium: Proceedings of the 4th

World Congress on Mummy Studies. Nuuk, Greenland, September 4th to 10<sup>th</sup>. Copenhagen: Danish Polar Centre, Publication 11; 2001. pp. 50–55.

- 6. Stead IM, Bourke JM, Brothwell D, editors. Lindow man: the body in the bog. London: British Museum Publications; 1986.
- Bonde N, Christensen AE. Dendrochronological dating of the Viking Age ship burials at Oseberg, Gokstad, and Tune, Norway. Antiquity 1993; 67: 573–583.
- 8. Owen O, Dalland M. Scar: a Viking boat burial on Sanday, Orkney. East Linton: Tuckwell Press; 1999.
- Harris OJT, Cobb H, Batey CE, Montgomery J. Assembling places and persons: a tenth-century Viking boat burial from Swordle Bay on the Ardnamurchan peninsula, western Scotland. Antiquity 2017; 91: 191–206.
- Peetes J, Allmsäe R, Maldre L, Saage R, Tomek T, Lõugas L. Research results of the Salme ship burials in 2011–2012. Archaeological Fieldwork in Estonia; 2012: 43–60.
- Gjessing G. 1941. Båtfunnene fra Bårset og Øksnes: To nordnorske jernalderfunn [Boat finds from Bårset and Øksnes: Two Iron Age sites from northern Norway]. Tromsø Museums Årshefter, Kulturhistorisk avd. nr. 8, Vol. 58; 1941.
- Thingnæs S. Rapport fra tekstilteknisk analyse for Tromsø Museum 3.-4. November 2014 [Report on technical textile analysis from the Tromsø Museum 3–4 November 2014]. Unpubl. report, Topographic Archive, Tromsø University Museum, Department of Cultural Sciences, University of Tromsø, N-9037 Tromsø, Norway; 2014.
- 13. Dove C, Wickler S. Identification of bird species used to make a Viking Age feather pillow. Arctic 2016; 69: 29–36.
- 14. Kirkinen T. Preliminary report on the identification of animal hair from the Øksnes boat burial. Unpubl. report, Topographic Archive, Tromsø University Museum, Department of Cultural Sciences, University of Tromsø; 2015.
- 15. Schanche K. Enbåtbegravelse i Føre, Bø i Vesterålen. Ottar 1991. 188: 13–20.
- 16. Böhme J. Die Käfer Mitteleuropas. K. Katalog (Faunistiche Übersicht). 2nd ed. Munich: Spektrum Academic; 2005.
- Whitaker AP. Fleas (Siphonaptera). Handbooks for the identification of British Insects 1. part 16. St. Albans, Royal Entomological Society & Field Studies Council; 2007.
- Buckland PC, Sadler JP. A biogeography of the human flea, *Pulex irritans* L. (Siphonaptera: Pulicidae). Journal of Biogeography 1989; 16: 115–120.
- Whiting MF, Whiting AS, Hastriter MW, Dittmar K. A molecular phylogeny of fleas (Insecta: Siphonaptera): origins and host associations. Cladistics 2008; 24(5): 1–31.
- Rothschild M Recent advances in our knowledge of the order Siphonaptera. Annu Rev Entomol 1975; 20: 241–259. https://doi.org/10.1146/annurev.en.20.010175.001325 PMID: 1090238
- 21. Brinck-Lindroth G, Smit FGAM. The fleas (Siphonaptera) of Fennoscandia and Denmark. Leiden: Brill Academic Publishers; 2007.
- Hsu MH, Hsu YC, Wu, WJ. Consumption of flea faeces and eggs by larvae of the cat flea, Ctenocephalides felis. Med. Vet. Entomol. 2002; 16: 445–447. PMID: 12510898
- Lawrence W, Foil LD. The effects of flea egg consumption on larval cat flea (Siphonaptera: Pulicidae) development. J. Vector Ecol. 2000; 5, 98–101.
- Silverman J, Appel AG. Adult cat flea (Siphonaptera: Pulicidae) excretion of host blood proteins in relation to larval nutrition. J. Med. Entomol. 1994; 31: 265–271. PMID: 7910638
- Krasnov BR, Khokholova IS, Fielden LJ, Burdelova NV. Effect of Air Temperature and Humidity on the Survival of Pre-Imaginal Stages of Two Flea Species (Siphonaptera: Pulicidae) J. Med. Entomol. 2001; 8(5): 629–637.
- Silverman J, Rust MK, Reierson DA. Influence of temperature and humidity on survival and development of the cat flea, *Ctenocephalides felis* (Siphonaptera: Pulicidae). J. Med. Entomol. 1981; 18: 78–83. PMID: 7288833
- 27. Busvine JR. Insects and Hygiene. Boston, MA: Springer; 1980.
- Panagiotakopulu E, Buckland PC. A thousand bites: Insect introductions and late Holocene environments. Quat Sci Rev. 2017; 156: 23–35.
- Hakbijl T, de Groot M. Insect Remains from Willem Barents' 1596 Arctic Exploration preserved in "Het Behouden Huys", Novaya Zemlya—with notes on the medicinal use of Cantharides. Quat Proc 1997; 5: 129–134.

- Rognes K. Blowflies (Diptera, Calliphoridae) of Fennoscandia and Denmark. Fauna Entomologica Scandinavica 24. Leiden: Brill, Scandinavian Science Press; 1991.
- Smith KGV. A Manual of Forensic Entomology. London: Trustees of the British Museum (Natural History); 1986.
- Nuorteva P. Sarcosaprophagous insects as forensic indicators. In: Tedeschi CG, editor. Forensic Medicine. Philadelphia/London/Toronto: Saunder; 1977. pp. 1317–33.
- Nuorteva P. Empty puparia of *Phormia terraenovae* R.-D. (Diptera: Calliphoridae) as forensic indicators. Ann. Entomol. Fenn. 1987; 33:53–56.
- Pape T. Calliphoridae, Oestridae, Tachinidae. In: Böcher J, Kristensen NP, Pape T, Vilhelmsen L, editors. The Greenland Entomofauna: An Identification Manual of Insects Spiders and Their Allies, 658–665. Fauna Entomologica Scandinavica 44. Leiden: Brill; 2015.
- 35. Erzinçlioğlu Z. Blowflies. Naturalists' handbooks 23: Slough: Richmond Publishing Co. Ltd; 1996.
- **36.** Erzinçlioğlu Z. Maggots, Men and Murder: Memories and reflections of a Forensic Entomologist. Harley Books; 2000.
- Kamal AS. Comparative study of thirteen species of sarcosaprophagous Calliphoridae and Sarcophagidae (Diptera) I Bionomics. Ann. Entomol. Soc. Am. 1958; 51(3): 261–271.
- Erzinçlioğlu Z. Fly puparia associated with the Condover mammoths. In: A.M. Lister, Late-glacial mammoth skeletons (*Mammuthus primigenius*) from Condover (Shropshire, UK): anatomy, pathology, taphonomy and chronological significance. Geol. J. 2009; 44: 474–479.
- Gautier A. Fossiele vliegenmaden (*Protophormia terraenovae* Robineau-Desvoidy, 1830) in een schedel van de wolharige neushoorn (*Coelodonta antiquitatis*) uit het Onder-Wurm te Dendermonde (Oost-Vlaanderen, België). Natuurwetenschappelijk Tijdschrift 1974; 55: 76–84.
- Gautier A, Schumann H. Puparia of the subarctic or black blowfly *Protophormia terraenovae* (Robineau-Desvoidy, 1830) in a skull of a Late Eemian (?) bison at Zemst, Brabant (Belgium). Palaeogeog. Palaeoclimatol. Palaeoecol. 1973; 14: 119–125.
- Germonpré M, Leclerq M. Des pupes de Protophormia terraenovae associées à des mammifères pléistocènes de la Vallée flamande (Belgique). Bull. Inst. Royal d'Sci. Natural de Belgique (Sciences de la Terre) 1994; 64: 265–268.
- Rotheray GE. Morphology of the puparium and breeding sites of eight species of Heleomyzidae (Diptera). Journal of Natural History 2012; 46: 2075–2102.
- Skidmore P. A Dipterological Perspective on the Holocene History of the North Atlantic Area. Unpubl. Ph.D. Thesis, The University of Sheffield. 1996.
- Worland MR, Block W, Grubor-Lajsic G. Survival of *Heleomyza borealis* (Diptera, Heleomyzidae) larvae to -60°C. Physiol. Entomol. 2000; 25: 1–5.
- Panagiotakopulu E. Dipterous remains and archaeological interpretation. J. Archaeol. Sci. 2004; 31: 1675–1684.
- **46.** Skidmore P. Notes on the taxonomy of the puparia of British Sphaeroceridae. Dipterist's Digest 1992; 13:6–22.
- Lindroth CH. The Carabidae (Coleoptera) of Fennoscandia and Denmark. Fauna Entomologica Scandinavica, 15,1. Leiden; EJ Brill. 1985.
- **48.** Hansen M. The Hydrophiloidea (Coleoptera) of Fennoscandia and Denmark. Fauna Entomologica Scandinavica, 18. Leiden: Scandinavian Science Press; 1987.
- 49. Koch K. Die Käfer Mitteleuropas. Ökologie, 1. Krefeld: Goecke & Evers;1989.
- 50. Brundin L. Die Coleopteren des Tornetraskgebietes. Ein Beitrag zur Okologie und Geschichte der Kaferwelt in Schwedisch-Lappland. Lund; 1934.
- Hågvar S, Benestad Hågvar E. Invertebrate activity under snow in a South-Norwegian spruce forest. Soil Organisms 2011; 83: 187–209.
- Zanetti A. Second contribution to the knowledge of the rove beetles (Coleoptera: Staphylinidae) of Val di Non/Nonstal (Trentino/Südtirol, Italy). Gredleriana 2015; 15: 77–109.
- Lindroth CH., Andersson H, Bodvarsson H, Richter SH. Surtsey, Iceland. The Development of a New Fauna, 1963–1970. Terrestrial Invertebrates. Entomologica Scandinavia, Suppl. 5. 1973.
- Assing V, Schülke M. Die Käfer Mitteleuropas, Bd. 4: Staphylinidae (exklusive Aleocharinae, Pselaphinae und Scydmaeninae), 2nd ed. Spektrum Akademischer Verlag; 2012.
- 55. Hyman PS. A review of the scarce and threatened Coleoptera of Great Britain, Part 1 (Revised & updated by M.S.Parsons). Peterborough: UK Joint Nature Conservation Committee, 1992.

- Münster-Swendsen M. The role of parasitoids in population cycles of the spruce needleminer in Denmark. In: Berryman AA, editor. Population Cycles: The Case for Trophic Interactions. Oxford University Press; 2002. pp. 29–43.
- 57. Ponel P. Late Pleistocene Coleopteran fossil assemblages in high altitude sites: a case study from Prato Spilla (Northern Italy). Quat Proc 1997; 5: 207–218.
- Tozer ER. On the British species of Lathridius Herbst (Col., Lathridiidae). Entomol. Mag. 1973; 108: 193–199.
- 59. Buckland PC, Panagiotakopulu E, Buckland PI, Perdikaris S, Skidmore P. Insect faunas from medieval Langenes in Arctic Norway. In Engelmark R. & Linderholm J. Proceedings from the 8th Nordic conference on the application of scientific methods in archaeology, 2001. Umeå: Dept. of Archaeology & Sami Studies, University of Umeå; 2006. pp. 17–32.
- Buckland PC, Sadler JP, Sveinbjarnardóttir G. Palaeoecological Investigations at Reykholt, Western Iceland. In: Morris CJ, Rackham DJ editors. Norse and Later Settlement and Subsistence in the North Atlantic. Glasgow: Dept. of Archaeology, University of Glasgow;1992. pp. 149–168.
- 61. Panagiotakopulu E, Greenwood M, Buckland PC. Insect fossils and irrigation in medieval Greenland. Geogr Ann Ser A 2012; 94: 531–548.
- Buckland PC, Edwards KJ, Panagiotakopulu E, Schofield E. Palaeoecological evidence for manuring and irrigation at *Garðar* (Igaliku), Norse Eastern Settlement, Greenland. The Holocene 2009; 19: 105–116.
- Stenseth C. The life-cycle and phenology of the raspberry beetle, *Byturus tomentosus* (Col., Byturidae). Forskning og Forsoek i Landbruket 1974; 25: 191–199.
- Strand A. Nord-Norges Coleoptera. Tromsø Museums Arshefter Naturhistorisk AVD NR34. 1946; 67 (1): 1–625.
- 65. Lindroth CH. Catalogus Coleopterorum Fennoscandiae et Daniae. Lund; 1960.
- Shetelig H, Johannesen F. Kvalsundfundet og andre norske myrfund av fartøier [The Kvalsund find and other Norwegian bog discoveries of ships]. Bergen Museums Skrifter, Ny Række II Nr. 3; 1929.
- Nordeide SW. Late Iron Age boat rituals and ritual boats in Norway. In: Barrett JH, Gibbon SJ, editors. Maritime Societies of the Viking and Medieval World. Leeds: Maney; 2015. pp. 171–180.
- Walker GT, Peacock EE. Preliminary results of bone diagenesis in Scandinavian bogs. Palaeogeogr Palaeoclimatol Palaeoecol 2008; 266: 151–159.
- Lynnerup N. Bog bodies. The anatomical record 2015; 298, 1007–1012. <u>https://doi.org/10.1002/ar.</u> 23138 PMID: 25998635
- Sadler J. Beetles, boats and biogeography. Insect invaders of the North Atlantic. Acta Archaeologica 1991; 61: 166–198.
- Hansson A-M, Bergström L. Archaeobotany in prehistoric graves–concepts and methods. JONAS 2002; 13: 43–58.
- 72. Lagerås P. Gravgåvor från växtriket. Pollenanalytiska beläggfrån en senneolitisk hällkista i Hamneda. In: Lagerås P., editor. Arkeologi och paleoekologi i sydvästra Småland. Tio artiklar från Hamnedaprojektet. Malmö; 2000. pp. 65–83.
- Arvidsson L, Ragnesten U. Ingick klockgentiana i bronsålderns begravningsskick? [Gentiana pneumonanthe in a prehistoric funeral ceremony.] Svensk Bot. Tidskr. 2004; 98: 213–219.
- 74. Brøndstedt J. Danmarks oldtid. II Bronzealderen. 2nd ed. Copenhagen; 1966.
- **75.** Nordeide SW. Death in abundance—quickly! The Oseberg ship burial in Norway. Acta Archaeologica 2011; 82: 7–15.
- 76. Tranberg A. Burial Customs in the Northern Ostrobothnian Region (Finland) from the Late Medieval Period to the 20th Century. Plant Remains in Graves. In: Tarlow S., editor, The archaeology of death in post-medieval Europe. Warsaw/Berlin: De Gruyter Open Ltd; 2015. pp. 189–203.
- Warren J-A, Anderson GS. The development of *Protophormia terraenovae* (Robineau-Desvoidy) at constant temperatures and its minimum temperature threshold. Forensic Sci Int. 2013; 10: 374–79.
- **78.** Campobasso CP, Di Vella G, Introna F. Factors affecting decomposition and Diptera colonization. Forensic Sci Int. 2001; 120(1–2): 18–27. PMID: 11457604
- Sharanowski BJ, Walker EG, Anderson GS. Insect succession and decomposition patterns on shaded and sunlit carrion in Saskatchewan in htree different seasons. Forensic Sci Int. 2008; 179(2–3): 219– 40. https://doi.org/10.1016/j.forsciint.2008.05.019 PMID: 18662603
- Goff ML. Estimation of *postmortem* interval using arthropod development and successional patterns. Forensic Sci Rev 1993; 5: 81–94. PMID: 26270076

- Goff ML. Early post-mortem cases and stages of decomposition in exposed cadeavers. Exp Appl Acarol. 2009; 49(1–2): 21–36. https://doi.org/10.1007/s10493-009-9284-9 PMID: 19554461
- Gaudry E. The insects colonisation of buried remains. In: Amendt J, Goff ML, Campobasso CP, Grassberger M, editors. Current Concepts in Forensic Entomology. Springer Netherlands; 2009. pp. 273– 312.
- Bond R, Riddle A, Mottram L, Beugnet F, Stevenson R. Survey of flea infestation in dogs and cats in the United Kingdom during 2005. Vet. Rec. 2007; 160: 503–506. PMID: 17435095
- **84.** Traub R. The zoogeography and evolution of some fleas, lice and mammals. In: Traub R, Starcke H, editors, Fleas. Rotterdam: A A Balkema; 1980. pp. 93–172.
- Krasnov BR, Khokholova IS, Fielden LJ, Burdelova NV. Time of survival under starvation in two flea species (Siphonaptera: Pulicidae) at different air temperatures and relative humidities. J. Vector Ecol. 2002; 27: 70–81. PMID: 12125875
- **86.** Krasnov BR. Functional and Evolutionary Ecology of Fleas, a Model for Ecological Parasitology. New York: Cambridge University Press. 2008.
- 87. Bacot AW. A study of the bionomics of the common rat fleas and other species associated with human habitations with special reference to the influence of temperature and humidity at various periods in the life cycle of the insects. J. Hyg (Plague Suppl.) 1914; 13: 447–65.
- Westerdahl C. "Et sätt som liknar them utitheras öfriga lefnadsart." Om äldre samiskt båtbyggeoch samisk båthantering. Skrifter utg av Johan Nordlander-sällskapet nr 11. Ph.D. Thesis. The University of Umeå; 1987.
- Westerdahl C. Ancient boats of the Sami in Fennoscandia: A brief survey with a focus on the inland environment, in particular those of the Forest Sami. In: Westerdahl C, editor. A circumpolar reappraisal: The legacy of Gutorm Gjessing (1906–1979). BAR International Series 2154. Oxford: Archaeopress; 2010. pp. 329–348.
- 90. Pedersen WM. Hvem er "urfolk" her nord? Nordlys, March 22; 2007.
- McGrail S. Ancient boats in North-West Europe. The archaeology of water transport to AD 1500. London: Longman; 1998.
- 92. Jensen J. The Hjortspring boat reconstructed. Antiquity 1989; 63: 531–535.
- **93.** Beltrame C, Gaddi D. Fragments of Boats from the Canale Anfora of Aquileia, Italy, and Comparison of Sewn-Plank Ships in the Roman Era. IJNA 2013; 42: 296–304.
- 94. Wickler S. Visualizing Sami waterscapes in northern Norway from an archaeological perspective. In: Westerdahl C, editor. A circumpolar reappraisal: The legacy of Gutorm Gjessing (1906–1979). BAR International Series 2154. Oxford: Archaeopress; 2010. pp. 349–361.
- 95. Sorokin P. Investigation of Traditional Boatbuilding for the Reconstruction of Medieval Russian Boats. In Beltrame C. (Ed.) Boats, Ships and Shipyards: Proceedings of the Ninth International Symposium on Boat and Ship Archaeology, Venice 2000. Oxford: Oxbow; 2003. pp. 190–194.
- 96. Müller-Wille M. Boat-graves in northern Europe. International Journal of Nautical Archaeology and Underwater Exploration 1974; 3(2): 187–204.
- 97. Itkonen TI. Suomen lappalaiset vuoteen 1945. I. 2nd ed. Porvoo: WSOY; 1984.
- 98. Zachrisson I. Möten i gränsland, samer och germaner i Mellanskandinavien. Statens historiska museum Monographs 4. Stockholm; 1997.
- Asplund H, Riikonen J. Kirkkomäki. In: Söderström M, editor. Arkeologisia kaivauksia Turussa 1990luvulla. Turun maakuntamuseo, raportteja 20; 2007. pp. 9–44.
- 100. Korvenkontio V. Bilaga 8. In: Nordman C, Cleve N, editors. Köyliö Vanhakartano Kjuloholms gård: Rautakauden kalmiston kaivaus 1926. Research report. Helsinki: National Board of Antiquities; 1927.
- **101.** Berglund B. *Fugela Federum* in archaeological perspective–Eider down as a trade commodity in prehistoric northern Europe. Acta Borealia 2009; 26:119–135.
- 102. Vedeler M. The textile interior in the Oseberg burial chamber. In: Bergerbrant S, Fossøy SH, editors. A stitch in time: Essays in honour of Lise Bender Jørgensen. Gotarc Series A. Gothenburg Archaeolog-ical Studies, No. 4. Gothenburg, Sweden: Department of Historical Studies, University of Gothenburg; 2014. pp. 281–300.
- 104. Geijer A. Birka III. Die Textilfunde aus den Gräbern. Uppsala: KVHAA; 1938.
- 105. Hägg I. Rang symboliska element i vikingatida gravar. Hedeby—Birka—Mammen. In: Iversen M, Näsman U, Vellev J, editors. Manznzengrav, kunst og samfund i vikingetid. Jysk Arkaeologisk Selskabs Skrifter XXVIII:155–162. Høsjbjerg. 1991.

- **106.** Bruce-Mitford RLS. The Sutton Hoo ship-burial: Excavations, background, the ship, dating and inventory, Vol. 1. London: British Museum Publications; 1975.
- 107. Bately J, Englert A. Ohthere's voyages: A late 9th century account of voyages along the coasts of Norway and Denmark and its cultural context. Maritime Culture of the North 1. Roskilde, Denmark: Viking Ship Museum. 2007. 216 p.
- **108.** Klevnäs AM. Whodunnit?: grave-robbery in early medieval northern and western Europe. Archaeology. Cambridge: University of Cambridge; 2011.
- 109. Klevnäs A. Robbing the dead at Gamla Uppsala, Sweden. Archaeol. Rev. Camb. 2007; 22(1): 24–42.
- Klevnäs A. Abandon ship! Digging out the dead from the Vendel Boat-Graves. Norwegian Archaeological Review 2015; 48 (1): 1–20.
- 111. Byock J, Zori D. Viking archaeology, sagas and interdisciplinary research in the Mosfell valley. Backdirt. Annual review of the Cotsen Institute of Archaeology, UCLA; 2013. pp. 124–141.
- **112.** Vésteinsson O. The christianization of Iceland. Priests, power and social change 1000–1300. Oxford: Oxford University Press; 2000.
- 113. Mays S, Fryer R, Pike AWG, Cooper MJ, Marshall P. A multidisciplinary study of a burnt and mutilated assemblage of human remains from a deserted Mediaeval village in England. J. Archaeol. Sci. Rep. 2017; 16: 441–455.
- 114. Harman, Molleson TI, Price JL. Burials, bodies and beheadings in Romano-British and Anglo-Saxon cemeteries Bull Brit Mus (Natur Hist Geol) 1981; 35(3):145–188.
- **115.** Jakobsson M. The troll inside you. Paranormal activity in the medieval North. Punctum Books; 2017.
- 116. Caciola N. Wraiths, Revenants and Ritual in Medieval Culture. Past and Present 1996; 152: 3–45.
- 117. Richmond IA. Archaeology and the after-life in pagan and Christian imagery. Oxford, University of Durham Ridell Memorial Lecture: Oxford University Press; 1950.