Clone- and age-dependent toxicity of a glyphosate commercial formulation and its active ingredient in *Daphnia magna*

Marek Cuhra · Terje Traavik · Thomas Bøhn

Accepted: 15 November 2012/Published online: 6 December 2012 © The Author(s) 2012. This article is published with open access at Springerlink.com

Abstract Low levels of glyphosate based herbicide induced significant negative effects on the aquatic invertebrate *Daphnia magna*. Glyphosate herbicides such as brands of Roundup, are known to be toxic to daphnids. However, published findings on acute toxicity show significant discrepancies and variation across several orders of magnitude. To test the acute effects of both glyphosate and a commercial formulation of Roundup (hereafter Roundup), we conducted a series of exposure experiments with different clones and age-classes of D. magna. The results demonstrated EC_{50} (48) values in the low ppm-range for Roundup as well as for the active ingredient (a.i.) isopropylamine salt of glyphosate (glyphosate IPA) alone. Roundup showed slightly lower acute toxicity than glyphosate IPA alone, i.e. EC₅₀ values of 3.7-10.6 mg a.i./l, as compared to 1.4-7.2 mg a.i./l for glyphosate IPA. However, in chronic toxicity tests spanning the whole life-cycle, Roundup was more toxic. D. magna was exposed to sublethal nominal concentrations of 0.05, 0.15, 0.45, 1.35 and 4.05 mg a.i./l for 55 days. Significant reduction of juvenile size was observed even in the lowest test concentrations of 0.05 mg a.i./l, for both glyphosate and Roundup. At 0.45 mg a.i./l, growth, fecundity and abortion rate was affected, but only in animals exposed to Roundup. At 1.35 and 4.05 mg a.i./l of both glyphosate and Roundup, significant negative effects were seen on most tested parameters, including mortality. D. magna was adversely affected by a near 100 % abortion rate of eggs and

M. Cuhra (⋈) · T. Traavik · T. Bøhn GenØk, Centre for Biosafety, The Science Park, P.O. Box 6418, 9294 Tromsø, Norway e-mail: marek.cuhra@gmail.com

M. Cuhra \cdot T. Traavik \cdot T. Bøhn Faculty of Health Sciences, University of Tromsø, Tromsø, Norway

embryonic stages at 1.35 mg a.i./l of Roundup. The results indicate that aquatic invertebrate ecology can be adversely affected by relevant ambient concentrations of this major herbicide. We conclude that glyphosate and Roundup toxicity to aquatic invertebrates have been underestimated and that current European Commission and US EPA toxicity classification of these chemicals need to be revised.

Keywords Cladocera · Glyphosate · Roundup · Aquatic · Chronic toxicity · Toxicology

Introduction

The tonnage of glyphosate herbicide application has been constantly increasing since the introduction of this group of chemicals in 1971 (Dill et al. 2010). The 2008 global production was estimated to be 620.000 tonnes, representing a value of 8.3 billion US\$, making glyphosate the most widely used herbicide ingredient worldwide (Pollak 2011). The most common herbicide formulations such as the brands of Roundup contain various salts of glyphosate that ensure high water solubility, mainly isopropylamine salt (IPA salt of glyphosate) (Woodburn 2000). Introduction of glyphosate tolerant transgenic crops such as 'Roundup-Ready' soy, maize, canola, sugarbeet and cotton, contribute to a further rapid expansion of use (Antoniou et al. 2010, Cerdeira and Duke 2006). Nearly 90 million hectares were planted with herbicide tolerant GM plants in 2010, primarily with glyphosate tolerant traits and primarily in North- and South America (James 2010). Glyphosate has been heralded as an ideal herbicide due to its target specificity and acclaimed low toxicity to non-target organisms (Cerdeira and Duke 2006; Duke and Powles 2008; Giesy et al. 2000). The majority of glyphosate herbicide applications, measured in gross

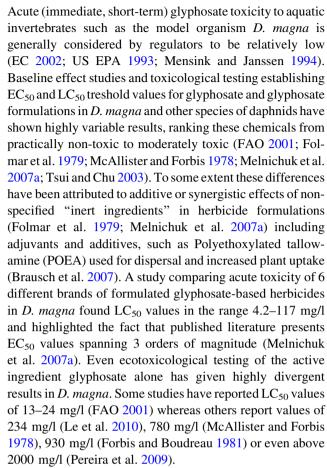


tonnage as well as number of herbicide brands, are in agriculture. Some use is also related to forestry, gardening and park management and even specialized applications such as weed management in fresh water lakes and streams (Simenstad et al. 1996). Field studies on effects of prescription dosage application of aquatic glyphosate herbicide on non-target organisms in fresh-water systems have been carried out. Most of these have neither demonstrated short-term nor long term adverse effects (Gardner and Grue 1996, Siemering et al. 2008), although Puértolas et al. (2010) observed significant toxic effects on the aquatic invertebrate *Daphnia magna* from established methods for glyphosate control of giant reed in a Spanish River system.

Some field studies on effects of glyphosate herbicides in daphnids have not shown adverse effects in modelled instances of herbicide drift from agriculture bordering wetlands (Hessen et al. 1994), even when using dosages much higher ($\times 10$ and $\times 100$) than prescribed for agriculture use (Hildebrand et al. 1980). However, high levels of glyphosate have been measured in streams draining agricultural fields of transgenic 'Roundup Ready' soybeans, with adverse effects on non-target aquatic biodiversity (Ronco et al. 2008).

Dynamics of glyphosate in soil, water and sediment have been well studied and its presence has been reported in general surface waters (Scribner et al. 2007; Struger et al. 2008; USGS 2010) as well as in farmland streams (Peruzzo et al. 2008, Ronco et al. 2008). We have reviewed the literature for short- and long-term toxicity studies of glyphosate and glyphosate based herbicides in aquatic organisms. This literature is based mainly on laboratory experiments, with some evidence derived from mesocosmstudies and field-studies. Some studies of effects on nontarget organisms indicate that glyphosate herbicides in fresh-water and marine ecosystems can have significant negative effects on for instance aquatic microbial communities (Pérez et al. 2007), macrophytes (Lockhart et al. 1989; Simenstad et al. 1996), cnidaria (Demetrio et al. 2012), sea-urchin embryogenesis (Marc et al. 2004), fish (Servizi et al. 1987), amphibians (Mann et al. 2009; Relyea 2005) and planktonic algae (Peterson et al. 1994; Pérez et al. 2007). However, a majority of relevant publications report low toxicity or no adverse effects from prescribed dosage use. This also corresponds to conclusions in published reviews of glyphosate-based herbicide ecotoxicity potential (Giesy et al. 2000; Dill et al. 2010). A recent review of glyphosate herbicide effects in aquatic ecosystems gives a comprehensive overview of individual studies for most investigated taxonomic groups (Pérez et al. 2012).

Laboratory studies testing ecotoxicological effects of glyphosate and various glyphosate-based herbicides on specific aquatic organisms have been performed for four decades, with varying results even in the same test-species.



Long-term (chronic) exposure studies of glyphosate in *D. magna* comissioned by the producing industry have shown NOEC (no observed effect concentration) of 50 mg/l for glyphosate-IPA salt (McKee et al. 1982) but later independent studies of formulated glyphosate-based herbicides have shown substantially higher chronic toxicity in *D. magna*, with effects in concentrations of 2, 0.2 and even 0.02 mg/l glyphosate as active ingredient (a.i.) in a Roundup formulation (Papchenkova 2007).

The inconsistent results with regard to toxicity of glyphosate and glyphosate-based herbicides may suggest varying sensitivity between different clones of *D. magna*. The literature lends some support for clone-specific sensitivity to metals and organic toxins like cadmium, copper, dichloraniline and benzyl sulfonate (Baird et al. 1991).

In the present work we tested the following hypotheses: (i) acute toxicity (EC₅₀) of glyphosate and a commercial Roundup formulation differs between clones of *D. magna* (clone-specific toxicity); (ii) acute toxicity of glyphosate and Roundup decreases with increasing age in *D. magna* (age-specific toxicity); (iii) chronic exposure to glyphosate and Roundup induces adverse effects on *D. magna* lifehistory traits (survival, growth, fecundity, abortion rate and juvenile body size) at much lower concentrations than acute EC₅₀-values; (iv) Roundup is more toxic than



glyphosate at the same concentration of active ingredient since Roundup contains additional potentially toxic chemicals.

Materials and methods

Clones of D. magna were obtained from laboratories at the Universities of Oslo (Tromsø-clone, courtesy of Dag Hessen, Dept. of Biology, University of Oslo, P.O. Box 1066 Blindern, NO-0316 Oslo, Norway), Reading (Reading-clone, courtesy of Richard Sibly, Amanda Callaghan, Chris Hill, School of Biological Sciences, The University of Reading, Whiteknights, PO Box 217, READING, Berkshire, RG6 6AH, United Kingdom) and Leuven (Knokke-clones, courtesy of Luc De Meester and Sarah Rousseaux (Katholieke Universiteit Leuven, Laboratory of Aquatic Ecology and Evolutionary Biology, Charles Deberiotstraat 32—box 2439, 3000 Leuven). These clones have very different backgrounds, as some are wild clones collected in Belgium from pristine lakes (Knokke 1 = KNO-15 NF14 and Knokke 2 = KNO-15-F5), from "extensive agriculture intermediate ponds", where some anthropogenic chemicals are expected (Knokke 3 = KNO 208 F1) and from ponds in areas of intensive agriculture (Knokke 4 = KNO-16-F8) (nomenclature of Luc De Meester, Coors et al. 2009). Two clones are from cultures reared for years in laboratories (clones Tromsø and Reading). Taxonomic control of clones (species) was performed according to defined morphological characters (Benzie 2005).

Aqueous solution of 40 % b.w. glyphosate in the form of N-(phosphonomethyl) glycine-monoisopropylamine salt (glyphosate-IPA), hereafter 'glyphosate' in this work, was obtained from Sigma-Aldrich, St. Louis MO 63103 USA (Batch no 10519EJ). A typical commercial brand of Roundup formulation was bought from a US retailer a few months prior to the testing. The brand name of this herbicide was Roundup Weed & Grass Killer Concentrate Plus, hereafter "Roundup" or "R", (Lot I08080/FI/1/5), containing 18 % b.w. glyphosate, 0.73 % diquat-dibromide and, according to label, 81.27 % "other ingredients". The producer is not required to specify these other ingredients but they are generally thought to consist of mainly water, activator adjuvants and various surfactants (NPIC 2010; PAN 2011; Penner 2000) The Roundup herbicide was produced by Monsanto Company, Marysville, OH, USA. Both chemicals were stored in the dark at room temperature until use.

Prior to the experiments, all clones were acclimatized in the laboratory at the University of Tromsø, Norway. Standardized *D. magna* mother populations brood stock (Benzie 2005) were produced in a fully artificial Aachener Daphnien Medium (ADaM) (modified from Klüttgen et al. 1994) in 4 l glass beakers, fed on a diet of *Selenastrum* sp. green algae. The ADaM medium was produced in

de-ionised water using laboratory grade chemicals and evaporated natural sea-salt. The medium was adjusted to a pH of 7.5 (± 0.7) with 0.1 M NaOH solution.

Densities of mother-populations brood stock were 20-50 individual mothers in each 4 l beaker. Juveniles less than 24 h old from later than 2nd brood were collected for experiments from these mother populations. All experimental animals were female.

Definition of variables; acute toxicity testing

For acute toxicity experiments, we used a protocol adapted from "ISO6341 International Standard (ISO1989), United States Environmental Protection Agency OPPTS 850.1010 Daphnid acute toxicity test" (US EPA 1996) and "OECD-202 guidelines for testing of chemicals" from the Organisation for Economic Co-operation and Development (OECD 2004). These guidelines are specific for static acute toxicological testing of hydrophilic chemicals in daphnids. Mixtures of fresh chemicals in ADaM were prepared just prior to each exposure. Following range-finding tests, single series, duplicates or triplicates of at least 5 concentrations were tested for each chemical and Daphnia clone. Each experimental unit consisted of 10 juveniles in 100 ml borosilicate glass beakers. Negative controls were established for each experiment and each clone (concentration = 0). Animals were randomly assigned to the different exposure schemes. Subsequent separate testing was performed with juvenile (age <24 h), subadult (age 7 days) and mature (age 19 and 23 days) D. magna in the laboratory house-clone (Tromsø-clone), to assess age-dependent susceptibility to glyphosate and Roundup.

Endpoint registered as immobility at 24 and 48 h was recorded by the use of a light-table. Definition of immobility (lack of movement) in guideline OPPTS 850.1010 (US EPA 1996) was used. EC_{50} values for the individual exposure schemes were calculated using probit analysis in SPSS statistical software. Mortality was not observed in any of the negative control groups.

Definition of variables; chronic toxicity testing

The chronic testing was performed using an extended and modified protocol based on OECD-211 *D. magna* reproduction test guideline (OECD 2008). Juvenile daphnids from brood-stock of the *D. magna* Tromsø-clone were randomly assigned to test regime, kept and reared individually in 100 ml glass beakers. 10 experimental units were set up for each treatment, totalling 110 glasses (animals) for the experiment. Paired test solutions of glyphosate and Roundup were prepared in ADaM medium, as nominal concentrations of 0, 0.05, 0.15, 0.45, 1.35 and 4.05 mg/l of active ingredient (glyphosate). Holding



medium was replaced with fresh solutions every third day. All daphnids were fed daily from an algae feed consisting of *Selenastrum* sp. equalling 0.15 mg C/day. Monitoring of survival, reproduction and abortion (counting of visible aborted eggs) was performed every day throughout the 55 day experiment by transferring and observing each glass on a light table.

We quantified the following variables: i) Survival (proportion of surviving animals throughout the life-cycle), ii) Growth (i.e. body size at days 6, 12, 24 and 36), iii) Fecundity (number of live offspring/reproductive day, i.e. in the period between first offspring and end of experiment), iv) Abortion rate (number of visible aborted eggs divided by the sum of juveniles born and the aborted eggs) and v) Offspring body size (length of newborns measured within the first 24 h).

Experimental animals were photographed every 6 days and 1st instar juveniles from their first and second clutch (brood) were photographed within 24 h after birth in order to measure individual body size of mothers and their offspring. Body size was measured from the top of the head to the base of the caudal spine on photographs using ImageJ software. Animals were handled using glass pipettes. Data were analyzed in SPSS, Systat and R-project softwares.

Monitoring of pH, oxygen saturation and laboratory temperature was performed during acclimatization and testing. Oxygen saturation was constantly close to 100 %, pH was within 6.5–8.5 range. Temperature in the laboratory was generally 21 °C (± 2). Constant 24/7 uniform artificial lighting was provided from standard fluorescent tubes. All results presented refer to nominal concentrations (mg/l) of the active ingredient (a.i.) glyphosate-IPA in glyhosate and Roundup solutions.

Results

Clone- and age-specific acute toxicity

Acute toxicity testing of juvenile D. magna showed EC_{50} values of 1.4–7.2 mg/l for glyphosate (6 different clones tested) and 3.7–10.6 for Roundup (3 different clones tested). EC_{50} values given for both are content of active ingredient glyphosate (Fig. 1). The differences in clonal sensitivity to glyphosate were rather small, the Tromsø-clone showing lowest susceptibility with an EC_{50} value of 7.2 mg/l. Clonal tolerance to Roundup was generally somewhat higher, but still in the same order of magnitude as for glyphosate. The Knokke 4 clone (KNO 16-F8) showed significantly higher tolerance for Roundup than for glyphosate (Fig. 1). By testing different age classes of the Tromsø-clone an age dependent increase in tolerance was

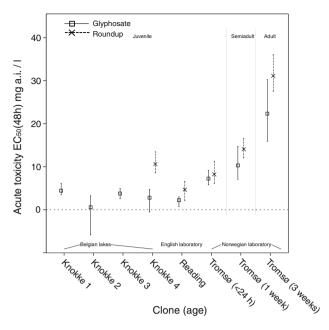


Fig. 1 Acute toxicity EC_{50} (48 h) of glyphosate and Roundup to 6 clones and 3 age classes of *D. magna*, calculated as nominal concentrations of active ingredient glyphosate. The clones have different backgrounds, some are wild clones collected in Belgium from pristine lakes (Knokke 1 and Knokke 2), from ponds where some anthropogenic chemicals are expected (Knokke 3) and from ponds in areas of intensive agriculture (Knokke 4). Clones 'Tromsø' and 'Reading' are from cultures reared for years in laboratories. Error bars denote 95 % CI

demonstrated. The EC_{50} values of adults were 22 and 31 mg/l for Roundup and glyphosate, respectively (Fig. 1).

Chronic toxicity

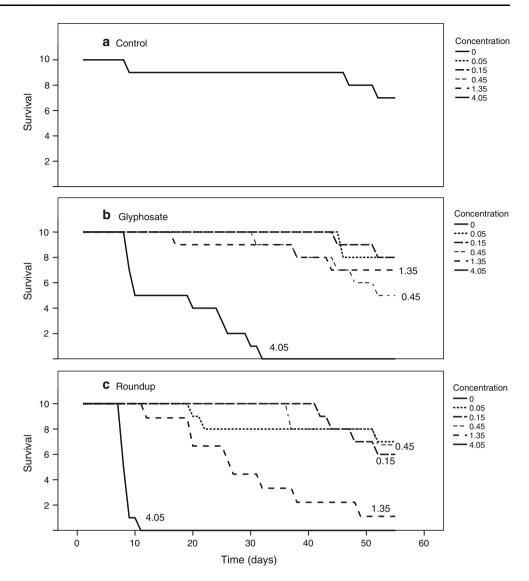
Survival, growth, fecundity, abortion rate and juvenile body size in the 5 test concentrations (0.05, 0.15, 0.45, 1.35 and 4.05 mg/l active ingredient glyphosate), for both glyphosate and Roundup, were compared to the performance of the negative control group to determine effects and levels of no observed effect concentration (NOEC).

Survival

The *D. magna* survival rates were similar for the control and exposed groups for concentrations up to 1.35 mg/l and 0.45 mg/l of glyphosate and Roundup respectively (Fig. 2). At the 4.05 mg/l glyphosate concentration, there was a significant reduction in survival (p = 0.0035, CoxPH-test), and the median expected longevity was 15 days. Also at the concentrations 1.35 mg/l and 4.05 mg/l for Roundup a significant reduction in survival (p = 0.0055, and p = 0.0022, respectively, CoxPH-test) was recorded. Animals exposed to 1.35 and 4.05 mg/l of Roundup had a median expected longevity of 27 and 8.5 days respectively.



Fig. 2 Survival curves of *D. magna* exposed to different concentrations of glyphosate (b) and Roundup (c). (a) shows the negative control



The NOEC values for glyphosate and Roundup were 1.35 and 0.45 mg/l, respectively.

Growth

Length measurements at days 6, 12, 24, and 36 demonstrated reduced growth rates for D. magna exposed to glyphosate and Roundup depending on the dose and duration of exposure (Fig. 3). The body sizes of animals exposed to glyphosate concentrations 0.05, 0.15 and 0.45 mg/l as well as to Roundup 0.05, 0.15 and 0.45 mg/l were not significantly different from those of the control group individuals (p > 0.05). For glyphosate, significant reduction of body size was found in the 4.05 mg/l concentration at day 24, and in the 1.35 mg/l concentration at day 36. For Roundup, exposure to the 4.05 mg/l concentration entailed a significant reduction in body size at day 6 and at all later time points until the animals were

eliminated from analysis by mortality. At 1.35 mg/l animals showed reduced body size at day 36 only. Thus, NOEC levels for growth were 0.45 mg/l for both glyphosate and Roundup.

Reproduction—fecundity and abortion rate

Exposures to glyphosate concentrations 1.35 and 4.05 mg/l as well as to Roundup concentration 0.45 mg/l significantly decreased fecundity, as compared to the control group (Fig. 4). Animals exposed to 1.35 mg/l of Roundup reached reproductive age, but almost all eggs and developing embryos were aborted (Fig. 5). (Animals exposed to 4.05 mg/l of Roundup died before reaching maturation). Fecundity in animals exposed to glyphosate concentrations 0.05, 0.15, 0.45 and Roundup concentrations 0.05 and 0.15 were not significantly affected. NOEC



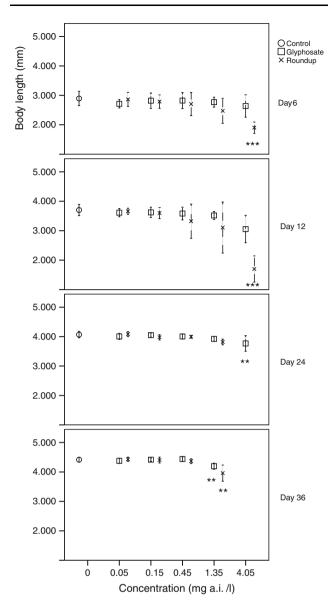


Fig. 3 Mean body size at days 6, 12, 24 and 36 of *D. magna* exposed to different concentrations of glyphosate and Roundup. *Error bars* denote 95 % CI and *stars* denote significant difference to the control group, *p < 0.05, **p < 0.01, ***p < 0.001 (ANOVA, Tukey correction)

levels for fecundity were 0.45 mg/l for glyphosate and 0.15 mg/l for Roundup.

The abortion rates for animals exposed to glyphosate as well as Roundup in concentrations of 0.05, 0.15 and 0.45 mg/l, were not significantly different from those of the control group. Abortion rates for animals exposed to 1.35 mg/l of both glyphosate and Roundup were significantly higher than for the control group individuals (Fig. 5), and reached nearly 100 % for animals exposed to Roundup. NOEC levels for abortion were 0.45 mg/l for glyphosate and Roundup.

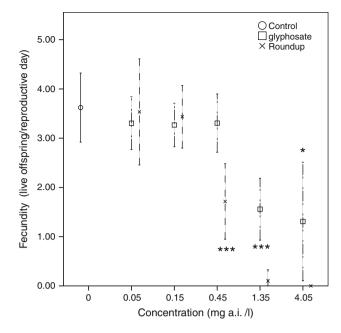


Fig. 4 Fecundity as mean number of live offspring/reproductive day for *D. magna* exposed to different concentrations of glyphosate and Roundup. *Error bars* denote 95 % CI and *stars* denote significant difference to the control group, *p < 0.05, **p < 0.01, ***p < 0.001 (ANOVA, Tukey correction)

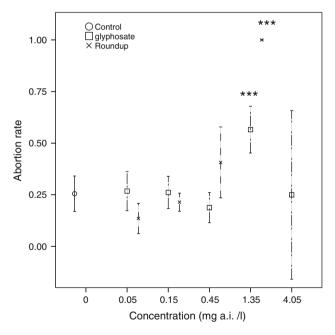


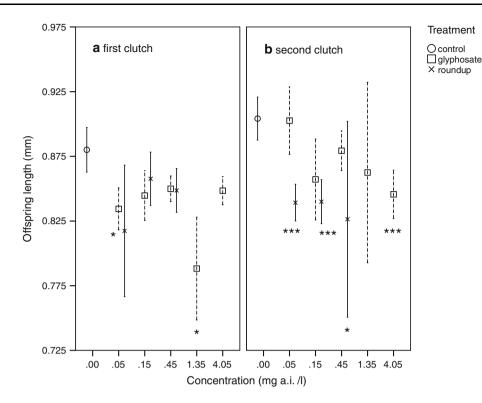
Fig. 5 Mean abortion rate of *D. magna* exposed to different concentrations of glyphosate and Roundup. *Error bars* denote 95 % CI and *stars* denote significant difference to the control group, *p < 0.05, **p < 0.01, ***p < 0.001 (ANOVA, Tukey correction)

Reproduction—size of offspring in first and second clutch

First clutch (brood) juveniles born from groups exposed to 0.05 and 1.35 mg/l glyphosate were significantly smaller



Fig. 6 Mean offspring body size in first (a) and second (b) clutch of *D. magna* exposed to different concentrations of glyphosate and Roundup. *Error bars* denote 95 % CI and *stars* denote significant difference to the control group, *p < 0.05, **p < 0.01, ***p < 0.001 (ANOVA, Tukey correction)



than those of the control group. This tendency was not significant in the second clutch, but juveniles born in the 4.05 mg/l concentration were significantly smaller. For Roundup, juveniles from the first clutch were smaller, but differences were not significant. In the second clutch the juveniles from animals exposed to 0.05, 0.15 and 0.45 mg/l Roundup and 4.05 mg/l glyphosate were significantly smaller than those of the control group (Fig. 6).

Discussion

In the present experiments with D. magna we demonstrate that i) glyphosate and Roundup induce EC_{50} at concentrations typically below 10 mg/l in 48 h acute experiments, and ii) chronic exposure, particularly to formulated Roundup, causes serious reproduction damage at levels close to (1.35 mg/l) or even below (0.45 mg/l) accepted threshold values for glyphosate in surface waters in the United States in general (0.7 mg/l) and in the state of California specifically (1.0 mg/l)(California EPA 1997).

Acute toxicity of glyphosate and Roundup

There were only minor differences in tolerance to acute exposure of glyphosate and Roundup between laboratory clones, clones from natural ponds and clones taken from ponds surrounded by intensive agriculture (Fig. 1). A tendency towards higher tolerance to Roundup was observed,

particularly in the Knokke 4-clone. This may be related to this clone's origin, a pond surrounded by agriculture. Tests of carbaryl pesticide in 10 clones of *D. magna*, two of which were from the same lakes as two of our tested Knokke clones (Knokke 1 and Knokke 4), indicated an overall correlation between land use intensity (farming) and carbaryl tolerance (as EC₅₀). These findings were attributed to a genetically based resistance, persistent through several generations of toxicant-free laboratory culturing (Coors et al. 2009). Our observed differences in clonal tolerance of glyphosate toxin can be interpreted as response to environmental differences. However, the biology of this response is unclear at present.

In this work we have shown a relatively uniform susceptibility to glyphosate and Roundup between clones of D. magna. This is in contrast to the extreme variation seen between published studies. Accordingly, the highly varying EC₅₀ values in *D. magna*, and other species of daphnids reported in printed reviews (Melnichuk et al. 2007a, Pérez et al. 2012, Rico-Martínez et al. 2012), and online databases of pesticide exotoxicology such as the Pesticide Alert Network database (PAN 2011), and the US Environmental Protection Agency Ecotox database (US-EPA 2011), should not be primarily attributed to interclonal differences. D. magna toxicity tests are generally considered reproducible and representative, with only small variation between laboratories (Mark and Solbé 1998). Still, test conditions and laboratory environments or other contextual factors may cause the discrepant results.



Furthermore, also the *solubility* of the different glyphosatebased chemicals may be a decisive factor in glyphosate toxicity testing of *aquatic* organisms.

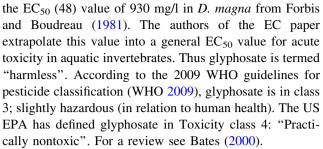
In the literature the common name "glyphosate" is used somewhat indiscriminately, including chemical compounds that differ substantially from glyphosate-IPA salt (chemical identity CAS# 38641940), e.g. technical grade glyphosate, which has low solubility in water (CAS# 1071836). Toxicological data for technical grade glyphosate are not representative when assessing ecological effects of glyphosate herbicides, which for spraying need to contain a water soluble form of glyphosate, e.g. the IPA-salt, as the active ingredient (Dill et al. 2010). During our review of published studies we contacted the authors of 4 papers from groups that had recently published D. magna toxicity studies with unspecified glyphosate. These studies were performed in Korea (Le et al. 2010), Turkey (Sarigül and Bekcan 2009), Portugal (Pereira et al. 2009) and Mexico (Dominguez-Cortinas et al. 2008). Authors from 3 of these research groups kindly responded to our information request, confirming that the chemical substance tested was technical grade glyphosate, i.e. the non-soluble version of glyphosate.

Contrary to this, the glyphosate IPA and Roundup formulation tested in the present study is representative for glyphosate herbicides used in agriculture as active ingredient (glyphosate) and formulated product (Roundup). However, variations in toxicity levels may still be expected due to differences in adjuvants and other ingredients of individual formulations (Gasnier et al. 2009, Melnichuk et al. 2007a).

Contrary to the findings of Tsui and Chu (2003) the present work finds acute toxicity of Roundup formulation and active ingredient glyphosate expressed as EC_{50} (48 h) concentrations, to be in the same order of magnitude. This is in accordance with some published work in other aquatic invertebrates such as *Hydra attenuata* (Demetrio et al. 2012).

We have also shown that the *D. magna* tolerance for glyphosate and Roundup is enhanced with increasing age of the animals. This has also been shown for Roundup in other freshwater invertebrates, such as the freshwater shrimp *Caridina nilotica* (Mensah et al. 2011). Both these freshwater invertebrates have relatively low EC₅₀-values as adults (22 and 25.3 mg/l for *D. magna* and *C. nilotica*, respectively). Such values are way below previously published results from acute glyphosate toxicity experiments in *D. magna*, even for juveniles. For example, Mcallister and Forbis (1978) presented an EC₅₀-value of 759.7 mg/l with a sharp 95 % confidence interval (740.8-779.9).

The European Commission (EC) working document on glyphosate (EC 2002), which forms the basis for European regulation in the context of health and environment, reports



Furthermore, in 1982 the agrochemicals producer Monsanto presented contrasting data for toxicity of Roundup formulations in *Daphnia sp.*, by simultaneously giving LC_{50} (96 h) values of 5.3 mg/l for Roundup and 962 mg/l for glyphosate alone (Servizi et al. 1987). Already in 1979 it was pointed out that technical grade glyphosate had properties (notably reduced water solubility) totally different from those of the glyphosate isopropylamine salt (Folmar et al. 1979). This is, however, an important fact that has been commonly overlooked.

In contrast to other published toxicity data for formulated glyphosate-based herbicides, our results are comparable to those of Folmar et al. (1979) at 3 mg/l for Roundup in *D. magna*, and to 4 of the 6 formulations tested by Melnichuk et al. (2007a) at 4.2-10.2 mg/l. The most recent toxicity data presented by the producer, for the specific brand of Roundup that we have tested, is 11 mg/l EC₅₀ (48) for *D. magna* (Monsanto 2011) and thus in accordance with our findings. A recent publication by Sarigül and Bekcan (2009) reports a much higher toxicity of a 48 % commercial Roundup formulation in *D. magna*, with LC₅₀ (48 h) values of 0.012 mg/l. We have no explanations for this discrepancy.

Some difference in methods may partly explain published experimental test result variations. For example, Servizi et al. (1987) presented the LC_{50} (96 h)-value for Roundup in *D. pulex* as 25.5 mg/l, but this referred to the Roundup formulation including water. When the authors assessed only the active ingredient glyphosate IPA and the surfactant MONO818 respectively, LC_{50} (96 h)-values of 7.8 and 3.8 mg/l were recorded.

Chronic toxicity of glyphosate and Roundup

When *D. magna* were exposed to different concentrations in chronic life-cycle experiments, Roundup produced more serious adverse effects than glyphosate alone. This was the case for all tested end-points: survival, growth, fecundity, abortion rates and juvenile body size. Chronic exposure to 0.05 and 0.15 mg/l of Roundup significantly reduced juvenile body size compared to the control group (p < 0.001). The same was the case for glyphosate at 0.05 mg/l, but to a lower degree (p < 0.05). This is in accordance with findings of Papchenkova (2007) who



Table 1 Observed significant negative effects caused by chronic exposure to glyphosate IPA salt, administered as glyphosate and Roundup in different concentrations, on *D. magna* life-history traits

| mg/l a.i. glyphosate IPA | Glyphosate | Roundup |
|-----------------------------|-----------------------|-----------------------|
| 0.05 | Reduced juvenile size | Reduced juvenile size |
| 0.15 | No observed effect | Reduced juvenile size |
| 0.45 | No observed effect | Reduced fecundity |
| 1.35 | Reduced growth | Reduced growth |
| | Reduced fecundity | Increased mortality |
| | Increased abortion | High abortion |
| 4.05 | Reduced growth | High mortality |
| | High mortality | No reproduction |
| | Reduced fecundity | |
| | Increased abortion | |

found juvenile size significantly reduced (p < 0.05) by exposure to 2.0 mg/l (6 of 7 generations) and 0.2 mg/l (3 of 7 generations) a.i. concentrations of Roundup.

In our present study no other measured end-points were affected at these concentrations (Table 1). No significant effects on fecundity or abortion rates were seen at concentrations 0.05–0.45 mg/l for glyphosate IPA, but exposure to Roundup at 0.45 mg/l concentration significantly reduced fecundity and increased the abortion rate in addition to the reduced juvenile body size. Following exposure to Roundup at the 1.35 mg/l concentration, significantly impaired survival and growth was observed and reproduction failed completely: all eggs were aborted. A summary of the results from the chronic exposure tests is given in Table 1.

To put these results and concentrations in context: the US EPA general environmental guideline of 0.7 mg/l and the state specific California EPA environmental guideline limit of 1.0 mg/l glyphosate in surface waters are in between the 0.45 and 1.35 mg/l concentrations we use in our tests. The fact that, in the present study, *D. magna* subjected to 1.35 mg/l showed complete reproductive failure, aborting all eggs in early to late stages of embryonic development, indicates that the mentioned environmental guidelines may not be sufficiently restrictive to ensure viable populations of *D. magna* and other aquatic invertebrates.

Ronco et al. (2008) investigated pesticide levels in streams draining several sites with transgenic soybean (glyphosate-tolerant) cultivation in Argentina and found the levels to be; "often below 1 mg glyphosate/l, in Arrecifes tributary, although concentration ranges between 1.8 and 10.9 mg/l (...) were detected". The authors concluded that non-target aquatic biodiversity (flora, insects,

fish and amphibians) was adversely affected by the pesticide applications.

The levels of glyphosate accepted in surface fresh water vary between nations. As far as we have been able to ascertain, the highest tolerated concentrations are found in the earlier mentioned US-EPA guidelines, 0.7–1.0 mg/l, differing strikingly from the EU guideline limit of 0.0001 mg/l (=0.1 ppb), which seems to be the most restrictive. Canada enforces a limit of 0.065 mg/l (Struger et al. 2008), while Ukraine has set the environmental standard to 0.02 mg/l (Melnichuk et al. 2007a, b).

The results of the few other published studies on chronic exposure of daphnids to glyphosate or glyphosate-based herbicides are distinctly inconsistent.

An industry standard 21-day reproduction test of glyphosate in *D. magna*, based on test concentrations of 0, 26, 50, 96, 186 and 378 mg/l, was additionally reviewed and extrapolated by dr. Wayne C. Faatz, in a March 1983 report to the US EPA (McKee et al. 1982). Neither significant increase of mortality nor reduction of growth was observed in any of the test concentrations. For reproduction, the same report established 50 mg/l as NOEC, a level 100 times higher than the NOEC determined in our experiments.

In contrast, Papchenkova (2007) exposed seven generations of *D. magna* to 0.02, 0.2 and 2 mg/l a.i. glyphosate in Roundup. Significant reduction of endpoints related to fecundity, length of newborn juveniles and growth in first generation was recorded for *D. magna* exposed to a concentration of 2 mg/l. Significant effects on the same endpoints were observed also in subsequent generations for concentrations 2.0 and even 0.2 mg/l, but these effects were not consistent in all measured end-points through all of the 7 generations studied. A follow-up generational study of chronic toxicity in *D. magna* exposed to much higher concentrations of Roundup, i.e. 25 and 50 mg/l a.i. for four generations, showed a significantly reduced fecundity but no adverse effect on the survival of mother animals (Papchenkova et al. 2009).

A similar complexity is evident in a chronic effects study of the Fakel herbicide (48 % a.i. glyphosate IPA) in *Ceriodaphnia affinis* (Melnichuk et al. 2007b). Generational exposures to 10, 5, 2.5, 1 0.1, 0.01 and 0.001 mg/l Fakel established a NOEC of 0.001 mg/l. Even at the very low concentration of 0.01 mg/l, first and second generation fecundity was found to be significantly reduced compared to the control group. Temperature-dependent effects on end-points fecundity and abortion were recorded at test concentrations 1.0–0.1 mg/l. As temperatures were reduced, adverse effects decreased (Melnichuk et al. 2007b). *C. affinis* was shown to be more sensitive to glyphosate herbicide *Fakel* in acute LC₅₀ (48) tests than



D. magna (12.6 mg/l vs. 26.5 mg/l respectively (Melnichuk et al. 2007a).

The acidity of the aquatic environment (or laboratory medium) may also be a relevant factor for the toxicity of glyphosate-based herbicides. Chen et al. (2004) exposed the daphnid Simocephalus vetulus to glyphosate herbicide Vision® in sublethal concentrations 0.75 and 1.5 mg/l a.i. (acid equvivalent) under two different pH-regimes (pH 5.5) and 7.5). The authors found that survival, fecundity and juvenile maturation time was affected at both concentrations. The effects were more severe at neutral pH 7.5, versus the lower pH 5.5. Thus, the acidity of the experimental or environmental conditions must be taken into account, in particular when the buffering capacity of the artificial holding medium is low and the toxicants tested are acidic. In our experiments, the variation in acidity spanned a range of 2 pH-units. However, they were still within the pH 6–9 range defined as preferred experimental conditions for *D. magna* testing (OECD 2008).

The term "inert-ingredient" for Roundup formulation additives has been used for product labeling. This is problematic when published literature documents that additives may have significant direct or synergistic toxic effects. Numerous studies have demonstrated that surfactants, often called "adjuvants" or "inert ingredients", used in Roundup formulations are the primary toxic agents, with toxicity notably higher than glyphosate ("the active ingredient") alone (e.g. Benachour et al. 2007; Folmar et al. 1979; Gasnier et al. 2009; Melnichuk et al. 2007a).

Summary and conclusions

According to our experimental work and our literature reviews, we find that the previously published EC_{50} values of 780-930 mg/l for glyphosate (McAllister and Forbis 1978; Forbis and Boudreau 1981) are not representative. The classification of glyphosate as "practically nontoxic" to aquatic invertebrates is based on these non-representative values. The high EC_{50} values have demonstrated tenacious lives, been extensively referred to in the literature and have also found their ways into regulatory documents.

We have found the acute toxicity of glyphosate herbicide active ingredient to be substantially higher, with concentrations below 10 mg/l inducing immobility in *D. magna* within 48 h. If such more conservative EC₅₀ values were used, glyphosate would be classified as "toxic" or "moderately toxic" to aquatic invertebrates.

In our chronic studies covering the whole life-cycle of *D. magna*, we demonstrated negative and serious effects at very low concentrations (see Table 1 for a summary), i.e. at levels that can be expected with use of the herbicide Roundup at prescribed dosages in agricultural practice.

The results of our acute and chronic toxicity tests with glyphosate-IPA and Roundup herbicide, in combination with our review of published data, warrant the conclusion that current European Commission and US EPA toxicity classification of these chemicals with regard to effects on *D. magna* and aquatic invertebrates in general, is based on non-representative evidence and needs to be adjusted.

Conflict of interest The authors declare that they have no conflict of interest.

Funding The work is funded by Forskningsrådet the Norwegian Research Council, Project No. 184107 Milø2015.

Open Access This article is distributed under the terms of the Creative Commons Attribution License which permits any use, distribution, and reproduction in any medium, provided the original author(s) and the source are credited.

References

- Antoniou M, Brack P, Carrasco A, Fagan J, Habib M, Kageyama P, Leifert C, Nodari RO, Pengue W (2010) GM Soy: Sustainable? Responsible?. ARGE Gentechnik-frei, Vienna
- Baird DJ, Barber I, Bradley M, Soares AMVM, Calow P (1991) A comparative study of genotype sensitivity to acute toxic stress using clones of Daphnia magna straus. Ecotoxical Environ Safe 21(3):257–265
- Bates JAR (2000) Health and environmental hazard classification of pesticides. Pestic Outlook 11:109–115
- Benachour N, Sipahutar H, Moslerni S, Gasnier C, Travert C, Seralini GE (2007) Time- and dose-dependent effects of roundup on human embryonic and placental cells. Arch Environm Contam Toxicol 53:126–133
- Benzie JAH (2005) The Genus Daphnia. Issue 21 In: Dumont HJF (ed) Guides to identification of the Microinvertebrates of the Continental Waters of the World. Backhuys, Leyden
- Brausch JM, Beall B, Smith PN (2007) Acute and sub-lethal toxicity of three POEA surfactant formulations to Daphnia magna. B Environ Contam Tox 78(6):510–514
- California EPA (1997) Public health goal for glyphosate in drinking water. Pesticide and environmental toxicology section, Office of environmental health hazard assessment, California environmental protection agency. http://www.oehha.ca.gov/water/phg/pdf/glypho_c.pdf. Accessed 8 March 2012
- Cerdeira AL, Duke SO (2006) The current status and environmental impacts of glyphosate-resistant crops: a review. J Environ Qual 35(5):1633–1658
- Chen CY, Hathaway KM, Folt CL (2004) Multiple stress effects of Vision® herbicide, pH, and food on zooplankton and larval amphibian species from forest wetlands. Environ Toxicol Chem 23(4):823–831
- Coors A, Vanoverbeke J, De Bie T, De Meester L (2009) Land use, genetic diversity and toxicant tolerance in natural populations of Daphnia magna. Aquat Toxicol 95(1):71–79
- Demetrio PM, Bulus Rossini GD, Bonetto CA (2012) Effects of pesticide formulations and active ingredients on the coelenterate Hydra attenuata (Pallas, 1766). Bull Environ Contam Toxicol 88:15–19
- Dill GM, Sammons RD, Feng PCC, Kohn F, Kretzmer K, Mehrsheikh A, Bleeke M, Honegger JL, Farmer D, Wright D, Haupfear EA (2010)



- Glyphosate: discovery, development, applications, and properties. In: Nandula VK (ed) Glyphosate resistance in crops and weeds: history, development, and management. Wiley, New York, pp 1–33
- Dominguez-Cortinas G, Saavedra JM, Santos-Medrano GE, Rico-Martinez R (2008) Analysis of the toxicity of glyphosate and Faena[®] using the freshwater invertebrates Daphnia magna and Lecane quadridentata. Toxicol Environ Chem 90(2):377–384
- Duke SO, Powles SB (2008) Glyphosate: a once-in-a-century herbicide. Pest Manag Sci 64(4):319–325
- EC (2002) European commission working document on glyphosate. Review report for the active substance glyphosate. 6511/VI/99-final
- FAO (2001) Fao specifications and evaluations for plant protection products: Glyphosate N-(phosphonomethyl)glycine. Food and Agriculture Organization of the United Nations. http://www.fao.org/ag/AGP/AGPP/Pesticid/Specs/docs/Pdf/new/glypho01.pdf. Accessed 12 March 2012
- Folmar LC, Sanders HO, Julin AM (1979) Toxicity of the herbicide glyphosate and several of its formulations to fish and aquatic invertebrates. Arch Environm Contam Toxicol 8:269–278
- Forbis AD, Boudreau P (1981) Acute toxicity of MON0139 (Lot LURT 12011)(AB-81-074) To Daphnia magna: Static acute bioassay report no. 27203. Unpublished study document from US EPA library
- Gardner SC, Grue CE (1996) Effects of rodeo[®] and garlon[®]3A on nontarget wetland species in central Washington. Environ Toxicol Chem 15(4):441–451
- Gasnier C, Dumont C, Benachour N, Clair E, Chagnon MC, Seralini GE (2009) Glyphosate-based herbicides are toxic and endocrine disruptors in human cell lines. Toxicology 262:184–191
- Giesy JP, Dobson S, Solomon KR (2000) Ecological risk assessment for roundup[®] Herbicide. Rev Environ Contam T 167:35–120
- Hessen DO, Källqvist T, Abdel-Hamid MI, Berge D (1994) Effects of pesticides on different zooplankton taxa in mesocosm experiments. Norw J Agr Sc 13:153–161
- Hildebrand LD, Sullivan DS, Sullivan TP (1980) Effects of Roundup Herbicide on Populations of Daphnia magna in a Forest Pond. B Environ Contam Tox 25:353–357
- James C (2010) A global overview of biotech (GM) crops: adoption, inpact and future prospects. GM Crops 1(1):8–12
- Klüttgen B, Dülmer U, Engels M, Ratte HT (1994) ADaM, an artificial freshwater for the culture of zooplankton. Water Res 28:743–746
- Le TH, Lim ES, Lee SK, Choi YW, Kim YH, Min J (2010) Effects of glyphosate and methidathion on the expression of the Dhb, Vtg, Arnt, CYP4 and CYP314 in Daphnia magna. Chemosphere 79(1):67–71
- Lockhart WL, Billeck BN, Baron CL (1989) Bioassays with a floating aquatic plant (Lemna minor) for effects of sprayed and dissolved glyphosate. Hydrobiologia 188(189):353–359
- Mann RM, Hyne RV, Choung CB, Wilson SP (2009) Amphibians and agricultural chemicals: review of the risks in a complex environment. Environ Pollut 157:2903–2927
- Marc J, Mulner-Lorillon O, Belle R (2004) Glyphosate-based pesticides affect cell cycle regulation. Biol Cell 96:245–249
- Mark U, Solbé J (1998) Analysis of the ecetoc aquatic toxicity (EAT) database V—the relevance of Daphnia magna as a representative test species. Chemosphere 36(1):155–166
- McAllister W, Forbis A (1978) Acute toxicity of technical glyphosate (AB–78–201) to Daphnia magna. Study reviewed and approved 8–30–85 by EEB/HED US EPA. Unpublished study document from US EPA library
- McKee MM, McAllister WA, Schofield M (1982) Chronic Toxicity of glyphosate (AB-82-036) to Daphnia magna under flow-through test conditions, project No. 28742, Analytical biochemistry Laboratories, Submitted by Monsanto Agricultural Project

- No. on December 27, 1982, for Registration No. 524-308, Accession No. 249160. Unpublished study document from US EPA library
- Melnichuk SD, Sherban EP, Lokhanskaya VI (2007a) Estimation of toxicity of glyphosate-based herbicides by biotesting method using cladocera. Hydrobiol J 43(3):80–91
- Melnichuk SD, Sherban EP, Lokhanskaya VI (2007b) Effects of Fakel Herbicide on vital activity of Ceriodaphnia affinis in acute and chronic experiments. Hydrobiol J 43(6):83–91
- Mensah PK, Muller WJ, Palmer CG (2011) Acute toxicity of Roundup (R) herbicide to three life stages of the freshwater shrimp Caridina nilotica (Decapoda: Atyidae). Phys Chem Earth 36:905–909
- Mensink H, Janssen P (1994) Glyphosate—Environmental health criteria. International programme on chemical safety (IPCS– INCHEM), WHO Geneva. http://www.inchem.org/documents/ ehc/ehc/ehc159.htm. Accessed 12 March 2012
- Monsanto (2011) MSDS on roundup weed and grass killer pluss. Avalable online at http://www.homedepot.com/buy/outdoors/gardencenter/roundup/1-qt-weed-grass-killer-concentrate-plus-7624.html. Accessed 12 March 2012
- NPIC (2010) Glyphosate technical fact sheet. National Pesticide Information Center, Oregon State University, Corvallis OR, USA. www.npic.orst.edu. Accessed 12 March 2012
- OECD (2004) OECD-202 Guideline for testing of chemicals: Daphnia sp. acute immobilization test. OECD, Geneva
- OECD (2008) OECD-211 Guidelines for testing of chemicals: Daphnia magna reproduction test. OECD, Geneva
- PAN (2011) Online toxicological information at the pesticide action network database. http://www.pesticideinfo.org/Detail_Product. jsp?REG_NR=07199500029&DIST_NR=071995. Accessed 12 March 2012
- Papchenkova GA (2007) Study of chronic toxicity of the herbicide roundup in a series of generations of Daphnia magna. Toksikol Vestn 5:14–17
- Papchenkova GA, Golovanova IL, Ushakova NV (2009) The parameters of reproduction, sizes, and activities of hydrolases in Daphnia magna Straus of succesive generations afected by roundup Herbicide. Inland Water Biol 2(3):286–291
- Penner D (2000) Activator adjuvants. Weed Technol 14(4):785–791 Pereira J, Antunes SC, Castro BB, Marques CR, Goncalves AMM, Goncalves F, Pereira R (2009) Toxicity evaluation of three pesticides on non-target aquatic and soil organisms: commercial formulation versus active ingredient. Ecotoxicology 18:455–463
- Pérez GL, Torremorell A, Mugni H, Rodríguez P, Solange Vera M, Nascimento M, Allende L, Bustingorry J, Escaray R, Ferraro M, Izaguirre I, Pizarro H, Bonetto C, Morris DP, Zagareseet H (2007) Effects of the herbicide Roundup on freshwater microbial communities: a mesocosm study. Ecol Appl 17:2310–2322
- Pérez GL, Solange Vera M, Miranda LA (2012) Effects of Herbicide Glyphosate and Glyphosate-Based Formulations on Aquatic Ecosystems. In: El-Ghany Hasaneen MNA (ed) Herbicides— Properties, Synthesis and Control of Weeds, pp. 334–368
- Peruzzo PJ, Porta AA, Ronco AE (2008) Levels of glyphosate in surface waters, sediments and soils associated with direct sowing soybean cultivation in north pampasic region of Argentina. Environ Pollut 156(1):61–66
- Peterson HG, Boutin C, Martin PA, Freemark KE, Ruecker NJ, Moody MJ (1994) Aquatic phyto-toxicity of 23 pesticides applied at expected environmental concentrations. Aquat Toxicol 28:275–292
- Pollak P (2011) Fine chemicals: the industry and the business. Wiley, Hoboken
- Puértolas L, Damásio J, Barata C, Soares AMVM, Prat N (2010) Evaluation of side-effects of glyphosate mediated control of giant reed (Arundo donax) on the structure and function of a



nearby Mediterranean river ecosystem. Environ Res 110: 556–564

- Relyea RA (2005) The impact of insecticides and herbicides on the biodiversity and productivity of aquatic communities. Ecol Appl 15(2):618–627
- Rico-Martínez R, Arias-Almeida JC, Pérez-Legaspi IA, Alvarado-Flores J, Retes-Pruneda JL (2012) Adverse Effects of Herbicides on Freshwater Zooplankton. Herbicides Properties, Synthesis and Control of Weeds. In: El-Ghany Hasaneen MNA (ed) Herbicides—Properties, Synthesis and Control of Weeds, pp. 405–434
- Ronco AE, Carriquiriborde P, Natale GS, Martin ML, Mugni H, Bonetto C (2008) Integrated approach for the assessment of biotech soybean pesticides impact on low order stream ecosystems of the Pampasic Region. In: Chen J, Guo C (eds) Ecosystem ecology research trends, pp. 209–239
- Sarigül Z, Bekcan S (2009) Acute toxicity of the Herbicide Glyphosate on Daphnia magna. Ankara Universitesi, Tarim Bilimleri Dergisi 15(2): 204–208
- Scribner EA, Battaglin WA, Gillom RJ, Meyer MT (2007) concentrations of glyphosate, its degradation product, aminomethylphosphonic acid, and glufosinate in ground- and surface-water, rainfall, and soil samples collected in the United States, 2001–2006. US Geological Survey Scientific Investigations Report 2007–5122, p 111
- Servizi JA, Gordon RW, Martens DW (1987) Acute Toxicity of Garlon 4 and Roundup Herbicides to salmon, Daphnia, and Trout. B Environ Contam Tox 39:15–22
- Siemering GS, Hayworth JD, Greenfield BK (2008) Assessment of potential aquatic herbicide impacts to California aquatic ecosystems. Arch Environ Con Tox 55:415–431

- Simenstad CA, Cordell JR, Tear L, Weitkamp LA, Paveglio FL, Kilbride KM, Fresh KL, Grue CE (1996) Use of rodeo[®] and X-77[®] spreader to control smooth cordgrass (Spartina alterniflora) in a southwestern Washington estuary: 2. Effects on benthic microflora and invertebrates. Environ Tox Chem 15, 6:969–978
- Struger J, Thompson D, Staznik B, Martin P, McDaniel T, Marvin C (2008) Occurrence of Glyphosate in Surface Waters of Southern Ontario. B Environ Contam Tox 80(4):378–384
- Tsui MTK, Chu LM (2003) Aquatic toxicity of glyphosate-based formulations: comparison between different organisms and the effects of environmental factors. Chemosphere 52(7):1189–1197
- US EPA (1993) EPA 738-R-93-014. Registration Eligibility Decision (RED) Glyphosate. United States Environmental Protection Agency, Washington, DC
- US EPA (1996) OPPTS 850.1010. Aquatic invertebrate acute toxicity test, freshwater daphnids. EPA Ecological effects Test Guidelines. United States Environmental Protection Agency 712-C-96-114
- US EPA (2011) Ecotox Database. http://cfpub.epa.gov/ecotox/ Accessed 12 March 2012
- USGS (2010) United States Geological Survey at http://water.usgs. gov. Accessed 12 March 2012
- WHO (2009) The WHO recommended classification of pesticides by hazard and guidelines to classification. World Health Organization Geneva. http://www.who.int/ipcs/publications/pesticides_hazard_2009.pdf. Accessed 12 March 2012
- Woodburn AT (2000) Glyphosate: production, pricing and use worldwide. Pest Manag Sci 56:309–312

